

LIEBHERR

Quality, Design and Innovation



Know-how that matters!

Liebherr-Hausgeräte has specialised in developing and manufacturing first class refrigerators and freezers of premium quality and cutting edge design for over 60 years. Innovative ideas are constantly added to the products for enhancing freshness, improving ease-of-use and saving even more energy to raise customer product value.

Premium product quality

To ensure the renowned Liebherr quality, only first class components are used. For example, accurate electronic control systems are used in conjunction with optimised refrigeration components. During the manufacturing process the appliances undergo comprehensive testing and inspection to ensure perfect workmanship and flawless functionality. This means Liebherr appliances have a long service life.

Innovative ideas

Liebherr appliances boast a compelling array of innovative ideas. Take, for example, the freestanding Premium appliances with the electronic control system and user-friendly Touch feature, or the PremiumPlus models with the innovative LED lighting, convenient IceMaker with TwistTray, or GlassLine shelves for versatile use.

Classical design

The combination of classical, timeless design with high quality materials like glass and stainless steel makes Liebherr appliances the focal point in any kitchen.

Environmentally friendly

For Liebherr, being actively green starts at the very beginning of the design process. In keeping with this ethos, Liebherr uses high quality components for its appliances to provide long and safe operation and top energy efficiency. All plastics are marked for recycling. The manufacturing processes are also geared to efficient use of resources. To give one example: the heat naturally generated during manufacture of the appliances is recycled as heating energy. Further, all Liebherr production sites are certified to the international quality standard ISO 9001, and to the international environmental management standard ISO 14001.

6

Energy Saving Trust Recommended



By deploying state-of-the-art, precision electronics combined with finely tuned, highly efficient refrigeration systems, Liebherr offers a wide range of energy saving appliances. All the product groups feature models securing great savings in the top energy efficiency classes. Only the most energy-efficient products carry the **Energy Saving Trust Recommended** label, making it quick and easy to find products that will cost you less to run, contribute to savings on your energy bill and help you protect the environment.

BioFresh - proven to be healthier



BioFresh guarantees the perfect climate for extra long freshness. A temperature slightly above 0°C and ideal air humidity maintain the delicate aroma and appetising appearance of fruit and vegetables, meat, fish and milk products significantly longer than in a standard refrigerator.

NoFrost - professional quality freezing performance



The NoFrost system from Liebherr provides rapid, fan-assisted, frost-free freezing for the safe, long-term storage of food. The NoFrost technology creates a much larger storage capacity and keeps the freezer constantly frost-free to make defrosting a thing of the past.

Perfect climate for fine wines



Liebherr's wine storage cabinets and multi-temperature wine cabinets are designed specifically to store wine in its optimum environment. These appliances feature state-of-the-art electronic control systems, special vibration free compressors and a host of features such as tinted glazed doors, FreshAir activated charcoal filters or stable, hand crafted wooden shelves on telescopic rails.

Awards given to the range

The outstanding product and design quality of Liebherr appliances is confirmed time and time again by independent institutions. The Plus X Awards recognized Liebherr as 'Most Innovative Brand 2013'. Several models received the GDC's 'Interior Innovation Award' and the 'Kitchen Innovation Award'. In addition, Liebherr appliances are regular winners of 'reddot design award' for the large food storage centres CBNes 6256 and SBSes 7165.











Innovative ideas combined with outstanding design and superior quality

Super savings in energy consumption

Many Liebherr fridges and freezers come in the best energy efficiency classes A++ and A+++ and are therefore the top energy savers in any home.

Using state-of-the-art electronic control units in conjunction with optimised refrigerating systems has achieved a further significant reduction in energy consumption in comparison with previous economical models.

Only the most energy-efficient products carry the **Energy Saving Trust Recommended** label, making it quick and easy to find products that will cost you less to run, contribute to savings on your energy bill and help you protect the environment.





20% more energy efficient than the level required for A+++*



Ultra-energy-efficient highlights

The fridge-freezer CBPesf 4043, which already fall into best energy efficiency class, are now about 20% more energy efficient than the base level required for class A+++. Liebherr is setting new standards again.

* Energy efficiency index 20% below (EEI 17.6) the level required (EEI 22) for energy efficiency class A+++ according to Delegated Regulation (EU) 1060/2010

		Page
1 1 1 1 1 1 1 1 1 1 1 1 1 1 1 1 1 1 1	BioFresh appliances	8
1	NoFrost fridge-freezers	20
	SmartFrost fridge-freezers	30
1 1 1 1 1 1 1 1 1 1 1 1 1 1 1 1 1 1 1	Top mount fridge-freezers	42
The state of the s	Upright fridges	48
5	Table-height fridges	54

	Table-height fridges	5
-		

Food storage centres

121		
131	Upright freezers	70
图	Table-height freezers	78

	Chest freezers	84

	Wine appliances	88
	Humidor	92

Accessories	96
-------------	----





The **BioFresh** drawers extend on smooth running **telescopic rails**. The drawers are integrated almost flush into the fridge compartment and can be pulled out and removed with a door opening angle of 90°.



In the **PremiumPlus appliances** the BioFresh compartments have **LED lighting**, ensuring an ideal, clear view of the food stored inside. The LED lighting is elegantly integrated into the side wall for a flush finish.



The **humidity control plates** allow the humidity to be set individually in both compartments, enabling each one to be used as a HydroSafe or as a DrySafe.



DrySafe – for fish, meat and dairy products



HydroSafe – for fruit and vegetables, adjustable humidity level



BioFresh — Maximising the life of fresh produce

Creative cooking with family and friends is a new trend in modern cuisine. And nowadays enjoying healthy meals is simple to achieve as fresh food provides all the vitamins, mineral nutrients and trace elements our bodies need everyday. It is important not only to buy really fresh food, but also to ensure it's perfectly stored at home. Since not all types of food need the same temperature and humidity conditions, Liebherr has come up with the additional temperature zone — BioFresh — where many types of food can be kept fresh significantly longer than in a traditional refrigerator compartment.



In the **BioFresh compartments** food retains its healthy vitamins, aroma and appetising appearance significantly longer than in a conventional fridge. Through its advanced technology the temperature is accurately kept at just above 0°C.

Each drawer can be used individually and provides ideal humidity — **HydroSafes** with high humidity or **DrySafes** with low humidity — for a versatile storage solution.



To find out more about BioFresh.

BioFresh - Take a fresh look at healthy eating

Liebherr's BioFresh technology gives your quality of life a decisive boost by keeping your food significantly longer than in a conventional fridge compartment.



Salad + 8 days



Prawns + 1 day



Raspberries + 2 days



Artichokes + 7 days



Grapes + 17 days



Carrots + 30 days



Asparagus+ 8 days



Apple + 30 days



BioFresh fridge-freezers



The **BlackSteel** is visually a highly attractive and unusual black stainless steel finish which catches every eye. Combined with the high quality SmartSteel finish, this new material lends a hi-tech appeal whilst retaining a timeless elegance. The transverse polished finish creates an exclusive, visually appealing look, making the BlackSteel models a true highlight of every kitchen.



With BioFresh food retains its healthy vitamins, aroma and appetising appearance significantly longer than in a conventional fridge. Through its advanced technology the temperature is accurately kept at just above 0°C. Each drawer can be used individually and provides ideal humidity — HydroSafes with high humidity or DrySafes with low humidity.



The elegant **MagicEye control system** with the innovative, user-friendly Touch-electronic feature ensures that the temperature in the refrigerator compartment and freezer compartment is kept to exactly the degree chosen. All the functions can be simply and conveniently operated at the touch of a finger.



The **LED ceiling light** creates a high-class lighting ambience within the refrigerator. Its beautifully designed, space-efficient housing is centrally positioned to provide a delightfully even illumination.

2

reddot award 2014

CBNPbs 3756



The distinctive **Premium GlassLine equipment** puts the finishing touches to the overall impression of high quality conveyed by the interior. The shelves are made of safety glass, as are the racks with stainless steel trims in the door interior. The sectioned, slide-under glass shelf lends itself to versatile use as it can be inserted at different heights, as required.



The **NoFrost system** from Liebherr provides rapid, fan-assisted, frost-free freezing for the safe, long-term storage of food. The NoFrost technology creates a much larger storage capacity and keeps the freezer constantly frost-free to make defrosting a thing of the past.



BioFresh-Plus fridge-freezer

At a temperature of just above 0°C, the humidity of both drawers can be set for DrySafe or HydroSafe use.

The low humidity for the DrySafe is ideal for storing meat, fish and dairy products. Fruit and vegetables are best kept in the HydroSafe with a high level of humidity.



The BioFresh-Plus technology provides yet more flexibility for tailored storage. The separate BioFresh-Plus electronic control system allows the temperature in the top drawer to be lowered to -2°C for storing fish. Together with the DrySafe setting, fish is kept fresh even longer.



Exotic fruits find ideal storage conditions in the top adjustable safe at +6°C and a high level of humidity.



In the PremiumPlus appliances the BioFresh compartments have LED lighting, ensuring an ideal, clear view of the food stored inside. The LED lighting is elegantly integrated into the side wall for a flush finish.







The HomeDialog system allows you to control a NoFrost premium freezer from the LCD display pane

in your fridge-freezer. Interconnection is possible with the Power-Line Module, available as a chargable optional extra (HomeDialog-ready). The only requirement is that both appliances are connected by the same electrical ring main.



The electronic LCD display is an innovative design feature. Clear menu navigation and a

Touch-electronic control system provides yet more information for tailored storage conditions. The **Touch-electronic navigation** ensures easy selection and use of the numerous control functions.



The **SoftSystem** feature provides added safety and convenience. Integrated in the door, the SoftSystem

cushions movement when the door is closed. This SoftSystem ensures that the door closes gently even when fully loaded. The door closes automatically from an opening angle of approximately 45°.

Electronic control system

- · LCD display in door with LCD Touch-electronic
- · DuoCooling: Separate temperature regulation for refrigerator compartment and freezer compartment
- Automatic SuperCool function
- · Automatic SuperFrost function, quantity-controlled
- · Visual and audible warning signal in case of malfunction
- · Audible door alarm
- · HomeDialog system
- · Control lamps for mains, alarm, SuperCool, SuperFrost, FrostControl, child lock and HolidayMode

Fridge compartment

- · Automatic defrosting
- · Forced air cooling with fan
- · GlassLine storage shelves 1 sectioned, with slide under half shelf option
- Premium GlassLine door racks with bottle and can holders
- · Smooth, easy-to-clean compartment liner with elegant holding columns for rearrangement of the glass shelves
- · LED light columns
- · Integrated bottle shelf
- · Rearrangeable, removable Vario boxes
- Egg tray

BioFresh compartment

- · Automatic defrosting, forced air cooling
- · BioFresh-Plus, adjustable temperature range
- · LED interior light
- · Pull-out BioFresh safes mounted on telescopic rails with flexible humidity control for use as DrySafes or HydroSafes for longer freshness of fruit, vegetables, meat and dairy products

Freezer compartment

- · NoFrost: Automatic defrosting
- · Forced air cooling
- · FrostSafe system with completely enclosed, transparent drawers
- VarioSpace: removable drawers and intervening glass shelves
- · IceMaker with fixed water connection 3/4"

Features

- · SwingLine design
- · Stainless steel slimline door handles with integrated opening mechanism
- · SoftSystem: cushioned door closure
- · Suitable for installation in a row of kitchen units through front ventilation
- · Height-adjustable feet at the front, transport castors and transport handles at the back
- · Reversible doors





BioFresh-Plus fridge-freezer

Total net capacity Fridge compartment Including BioFresh compartment Freezer compartment

Energy efficiency class energy cons. in 365 days/24 h

Exterior dimensions in cm (h/w/d)

Adjustable cooling circuits

Door/Side walls



238 litre 80 litre 84 litre **A**** 262/0.717 kWh 201.1/60/63 1

2 - DuoCooling

Stainless steel with SmartSteel/stainless steel

1 To achieve the indicated energy consumption level, the wall spacers provided with the appliance must be used. These increase the appliance depth by approximately 3.5 cm. If the wall spacers are not used, the appliance will remain fully functional, but will have a slightly higher energy consumption level.

BioFresh fridge-freezers

Electronic control system with Premium models

- · MagicEye Touch-electronic control with digital temperature display
- · DuoCooling: Separate temperature regulation for refrigerator compartment and freezer compartment
- Automatic SuperCool function
- Automatic SuperFrost function, quantity-controlled
- Visual and audible warning signal in case of malfunction
- Audible door alarm
- HomeDialog-ready
- Control lamps for mains, alarm, SuperCool, SuperFrost, FrostControl, child lock and HolidayMode

Electronic control system with CBNesf 5133

- · MagicEye control with LED temperature display
- · DuoCooling: Separate temperature regulation for refrigerator compartment and freezer compartment
- Automatic SuperFrost function, time-controlled
- · Visual and audible warning signal in case of malfunction
- · Audible door alarm
- · Control lamps for mains, alarm and SuperFrost

Fridge compartment

- · Automatic defrosting
- · Forced air cooling with fan
- · GlassLine storage shelves 1 sectioned, with slide under half shelf option
- Premium GlassLine door racks with bottle and can holders with Premium models
- Comfort GlassLine door racks with bottle and can holders with CBNesf 5133
- · Smooth, easy-to-clean compartment liner with columns for rearrangement of the glass shelves
- · LED ceiling light
- · Integrated bottle shelf for versatile use (except CBNesf 5133)
- · Rearrangeable, removable Vario boxes with CBNPab 3956
- Egg tray

BioFresh compartment

- · Automatic defrosting, forced air cooling
- · Pull-out BioFresh safes mounted on telescopic rails
- · DrySafe for fish, meat and dairy products
- · HydroSafe for fruit and vegetables, adjustable humidity level

Freezer compartment

- · NoFrost: Automatic defrosting
- Forced air cooling
- · FrostSafe system with completely enclosed, transparent drawers
- VarioSpace: removable drawers and intervening glass shelves
- Ice cube tray

Features

- SwingLine design (except CBNPqb 3956)
- · Slimline door handles with integrated opening mechanism (except CBNPqb 3956)
- Recessed grip with CBNPqb 3956
- · SoftSystem: cushioned door closure with CBNPqb 3956
- Suitable for installation in a row of kitchen units through front ventilation
- Height-adjustable feet at the front, transport castors and transport handles at the back
- Reversible doors



Featuring a glass front in elegant black, the GlassEdition model CBNPgb 3956 is the

highlight of any kitchen. The handle is incorporated at the side of the appliance for full visual impact of the glass front and for complementing the design scheme of handle-free ktichens. The glass is scratch-resisitant.



DuoCooling uses two separate cooling circuits to independently control fridge and freezer

compartment temperatures. With DuoCooling there is no air exchange between fridge and freezer compartments so odour transfer is prevented and food is stored in optimum conditions.



Liebherr's BlackSteel combines modern design with timeless elegance. The premium SmartSteel

finish not only signifi cantly reduces the visibility of fingerprints and is extremely easy to clean, but also offers a new level of scratch resistance.









BioFresh fridge-freezers









Total net capacity Fridge compartment Including BioFresh compartment Freezer compartment

Energy efficiency class energy cons. in 365 days/24 h

Climate rating

Adjustable cooling circuits

Exterior dimensions in cm (h/w/d)

Door/Side walls

CBNesf 5133 Comfort

306 litre 107 litre 115 litre **A**** 305/0.835 kWh ¹ SN-T

202/75/63 1 2 - DuoCooling

Stainless steel with SmartSteel/silver

CBNPgb 3956 Premium





Glass front black/silver









Glass

Edition



CBNPbs 3756 Premium





245 litre 86 litre 88 litre (A** 268/0.732 kWh SN-T 201.1/60/65 1 2 - DuoCooling

205 litre 67 litre 88 litre A*** 169/0.463 kWh SN-T 201.1/60/63 1 2 - DuoCooling

205 litre 67 litre 88 litre **△** 169/0.463 kWh ¹ SN-T 201.1/60/63 1 2 - DuoCooling BlackSteel with SmartSteel/BlackSteel with SmartSteel Stainless steel with SmartSteel/stainless steel

¹ To achieve the indicated energy consumption level, the wall spacers provided with the appliance must be used. These increase the appliance depth by approximately 3.5 cm. If the wall spacers are not used, the appliance will remain fully functional, but will have a slightly higher energy consumption level

BioFresh fridge-freezers

Electronic control system

- · MagicEye control with LED temperature display
- · DuoCooling: Separate temperature regulation for refrigerator compartment and freezer compartment
- · Automatic SuperFrost function, time-controlled
- · Visual and audible warning signal in case of malfunction
- · Audible door alarm
- · Control lamps for mains, alarm and SuperFrost

Fridge compartment

- Automatic defrosting
- · Forced air cooling with fan
- \cdot GlassLine storage shelves 1 sectioned, with slide under half shelf option
- · Comfort GlassLine door racks with bottle and can holders
- · Smooth, easy-to-clean compartment liner with columns for rearrangement of the glass shelves
- · LED ceiling light
- · Integrated bottle shelf for versatile use
- Egg tray

BioFresh compartment

- · Automatic defrosting, forced air cooling
- · Pull-out BioFresh safes mounted on telescopic rails
- · DrvSafe for fish, meat and dairy products
- · HydroSafe for fruit and vegetables, adjustable humidity level

Freezer compartment

- · Forced air cooling
- · SmartFrost: Easy defrosting with smooth and easy-to-clean interior
- · FrostSafe system with completely enclosed, transparent drawers
- · VarioSpace: removable drawers and intervening glass shelves
- · Ice cube tray

Features

- · SwingLine design
- · Slimline door handles with integrated opening mechanism
- · Suitable for installation in a row of kitchen units through front ventilation
- · Height-adjustable feet at the front, transport castors and transport handles at the back
- Reversible doors

BioFresh fridge-freezers

Total net capacity Fridge compartment

Including BioFresh compartment Freezer compartment

Energy efficiency class energy cons. in 365 days/24 h

Exterior dimensions in cm (h/w/d)

Adjustable cooling circuits

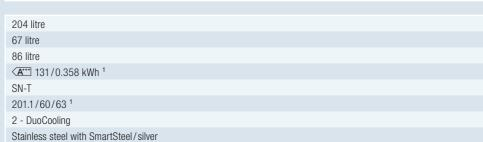
Door/Side walls













Dual purpose storage with the integrated glass shelf and bottle shelf. One conveniently stores

beneath the other when not in use. When using the bottle shelf, move the door rack upwards allowing taller bottles to be stored.



Liebherr raises the standards in energy efficiency: by saving approx. 20% more energy

than the upper threshold of the current highest energy efficiency rating of A+++. Liebherr show this energy class as A+++ /-20%.



Freezer drawers and glass shelves can be removed. VarioSpace the practical storage

solution for larger produce.





CBPes	f 4013	3 Comfort	
Bio	Smart	A** (c	Duo
Fresh	Frost		sling

204 litre
67 litre
86 litre
△ 241/0.659 kWh ¹
SN-T
201.1/60/63 1
2 - DuoCooling
Stainlass staal with SmartStaal / silver



204 litre
67 litre
86 litre
A ⁺⁺ 241 / 0.659 kWh ¹
SN-T
201.1/60/63 1
2 - DuoCooling
white/white

¹ To achieve the indicated energy consumption level, the wall spacers provided with the appliance must be used. These increase the appliance depth by approximately 3.5 cm. If the wall spacers are not used, the appliance will remain fully functional, but will have a slightly higher energy consumption level.

BioFresh refrigerators

Electronic control system

- MagicEye Touch-electronic control with digital temperature display with KBbs/es 4260
- · MagicEye control with LED temperature display with KB 4210
- · Automatic SuperCool function
- · Audible door alarm
- · HomeDialog-ready with KBbs/es 4260
- · Control lamps for mains, alarm and SuperCool

Fridge compartment

- · Automatic defrosting
- · Forced air cooling with fan
- GlassLine storage shelves 1 sectioned, with slide under half shelf option
- · Premium GlassLine door racks with bottle and can holders with KBbs/es 4260
- Comfort GlassLine door racks with bottle and can holders with KB 4210
- · Smooth, easy-to-clean compartment liner with columns for rearrangement of the glass shelves
- · LED ceiling light
- · Integrated bottle shelf for versatile use with KBbs/es 4260
- Rearrangeable, removable Vario boxes with KBbs/es 4260
- · Egg tray

BioFresh compartment

- · Automatic defrosting, forced air cooling
- Pull-out BioFresh safes mounted on telescopic rails
- · DrySafe for fish, meat and dairy products
- · HydroSafe for fruit and vegetables, adjustable humidity level

Features

- · SwingLine design
- Slimline door handle with integrated opening mechanism
- · Suitable for installation in a row of kitchen units through front ventilation
- · Height-adjustable feet at the front, transport castors and transport handles at the back
- · Reversible doors

BioFresh refrigerators

Total net capacity Fridge compartment


Including BioFresh compartment

Energy efficiency class energy cons. in 365 days/24 h **Climate rating**

Exterior dimensions in cm (h/w/d)

Adjustable cooling circuits

Door/Side walls





Liebherr's **BlackSteel** combines modern design with timeless elegance. The premium SmartSteel

finish not only significantly reduces the visibility of fingerprints and is extremely easy to clean, but also offers a new level of scratch resistance.



With **BioFresh** food retains its healthy vitamins, aroma and appetising appearance significantly longer than in

a conventional fridge. Through its advanced technology the temperature is accurately kept at just above 0°C. Each drawer can be used individually and provides ideal humidity – **HydroSafe** with high humidity or **DrySafe** with low humidity.



The high performance forced air system ensures rapid cooling of food and an even temperature

throughout the entire internal space. Door contact switches turn off the fan when the door is opened, which saves valuable energy and prevents warmer external air from entering the refrigerator.





KBbs 4260 Premium



358 litre
116 litre
△ 133/0.363 kWh ¹
SN-T
185.2/60/63 ¹
1
BlackSteel with SmartSteel / BlackSteel with SmartSteel

KBes 4260 Premium

358 I	itre
116 li	tre
(A**	133/0.363 kWh ¹
SN-T	
185.2	2/60/63 1
1	
Stain	less steel with SmartSteel/stainless steel

KB 4210 Comfort

356 litre
116 litre
△ 169/0.462 kWh
SN-T
185.2/60/63
1
white/white

¹ To achieve the indicated energy consumption level, the wall spacers provided with the appliance must be used. These increase the appliance depth by approximately 3.5 cm. If the wall spacers are not used, the appliance will remain fully functional, but will have a slightly higher energy consumption level.



BioFresh fridge-freezers with SmartFrost

BioFresh refrigerators























Type/n	nodel numbers
Model	classification ¹
Energy	efficiency class
Energy	consum. in 365 days/24 h ³
	et capacity
	e compartment
Inclu	ding BioFresh compartment
Freez	zer compartment
Star co	iding ⁴
Storage	e time during malfunctions
Freezin	g capacity in 24 hours
Climate	e rating ⁵
Noise I	evel
Voltage	9
Connec	ction rating
Fridge	compartment
Defros	ting
Forced	air system
Interior	light
	sh-Safes
BioFres	sh-Plus, adjustable
BioFres	sh light
Bottle	shelf
GlassL	ine Door interior
VarioB	oxes
Freeze	er compartment
NoFros	t/SmartFrost
Defros	ting
	orage accumulators
IceMak	
	ube capacity in 24 hours
Ice c	ube stock
Dimen	
Height.	/Width/Depth in cm
Featur	
Interfac	
SoftSy	stem/SmartSteel
Design	

	•	99		
CBNesf 5133	CBNPes 3967	CBNPgb 3956	CBNPbs 3756	CBNPes 3756
Comfort	PremiumPlus	Premium	Premium	Premium
10	10	10	10	10
A ** ²	A ⁺⁺ ²	A ⁺⁺ ²	A *** ²	A *** ²
305/0.835 kWh ²	262/0.717 kWh ²	268/0.732 kWh ²	169/0.463 kWh ²	169/0.463 kWh ²
421 litre	322 litre	333 litre	293 litre	293 litre
306 litre	238 litre	245 litre	205 litre	205 litre
107 litre	80 litre	86 litre	67 litre	67 litre
115 litre	84 litre	88 litre	88 litre	88 litre
* * * *	****	****	* * * *	* * * *
30 h	25 h	25 h	25 h	25 h
14 kg	16 kg	16 kg	16 kg	16 kg
SN-T	SN-T	SN-T	SN-T	SN-T
41 dB(A)	41 dB(A)	41 dB(A)	41 dB(A)	41 dB(A)
220-240V~	220-240V~	220-240V~	220-240V~	220-240V~
1.0 A	1.4 A	1.4 A	1.4 A	1.4 A
Automatic	Automatic	Automatic	Automatic	Automatic
•	•	•	•	•
LED ceiling light	LED-light columns	LED ceiling light	LED ceiling light	LED ceiling light
2	2	2	2	2
	•			
	LED			
	for variable use	for variable use	for variable use	for variable use
Comfort	Premium	Premium	Premium	Premium
Comort	•	•	Tromain	Tromain
NoFrost	NoFrost	NoFrost	NoFrost	NoFrost
Automatic	Automatic	Automatic	Automatic	Automatic
Automatic	2	2	2	2
	fix. water connection 3/4"	۷	2	2
	0.8 kg			
	1.5 kg			
000/75/602	0011/60/002	2011/60/05 2	2011/60/622	0011/60/602
202/75/63 ²	201.1/60/63 ²	201.1/60/65 ²	201.1/60/63 ²	201.1/60/63 ²
	II D'I		II	II
	HomeDialog	HomeDialog-ready	HomeDialog-ready	HomeDialog-ready
-/•	•/•	• / -	-/•	-/•
SwingLine	SwingLine	GlassEdition	SwingLine	SwingLine
01, 05	03, 05, 06, 16, 17, 18	01, 05, 06, 19	01, 05, 06, 19	01, 05, 06, 16, 17, 19

CBPesf 4043 Comfort	CBPesf 4013 Comfort	CBP 4013 Comfort
	5051	•
10	10	10
⟨ A ^{***} ²	⟨ A ⁺⁺ ²	⟨ A ^{**} ²
131/0.358 kWh ²	241 / 0.659 kWh ²	241 / 0.659 kWh ²
290 litre	290 litre	290 litre
204 litre	204 litre	204 litre
67 litre	67 litre	67 litre
86 litre	86 litre	86 litre
****	****	****
46 h	33 h	33 h
12 kg	14 kg	14 kg
SN-T	SN-T	SN-T
39 dB(A)	41 dB(A)	41 dB(A)
220-240V~	220-240V~	220-240V~
1.4 A	1.4 A	1.4 A
1. 4 A	1.4 M	1.4 A
A. da acadia	A. da as ati's	A. damentin
Automatic	Automatic	Automatic
•		
LED ceiling light	LED ceiling light	LED ceiling light
2	2	2
for variable use	for variable use	for variable use
Comfort	Comfort	Comfort
SmartFrost	SmartFrost	SmartFrost
Manual	Manual	Manual
201.1/60/63 ²	201.1/60/63 2	201.1/60/63 2
-/•	-/•	-/-
SwingLine	SwingLine	SwingLine
•	•	•

KBbs 4260	KBes 4260	KB 4210
Premium	Premium	Comfort
10	10	10
(A**) 2	(A ⁺⁺) ²	⟨ A ⁺]
133/0.363 kWh ²	133/0.363 kWh ²	169/0.462 kWh
358 litre	358 litre	356 litre
358 litre	358 litre	356 litre
116 litre	116 litre	116 litre
SN-T	SN-T	SN-T
42 dB(A)	42 dB(A)	42 dB(A)
220-240V~	220-240V~	220-240V~
1.2 A	1.2 A	1.2 A
Automatic	Automatic	Automatic
•	•	•
LED ceiling light	LED ceiling light	LED ceiling light
3	3	3
for variable use	for variable use	
Premium	Premium	Comfort
•	•	
105.0700700.3	105.0.400.400.2	405.0700.400
185.2/60/63 ²	185.2/60/63 ²	185.2/60/63
HamaDialog roady	HomoDiolog roady	
HomeDialog-ready – / •	HomeDialog-ready – / •	1
	- / ● SwingLine	-/-
SwingLine	01, 16, 17, 19	SwingLine 01
01, 19	01, 10, 17, 19	UI

Accessories (see pages 96-99)

¹ Model classification 10: BioFresh fridge-freezer 10: BioFresh refrigerators

² To achieve the indicated energy consumption level, the wall spacers provided with the appliance must be used. These increase the appliance depth by approximately 3.5 cm. If the wall spacers are not used, the appliance will remain fully functional, but will have a slightly higher energy consumption level.

³ Commission Delegated Regulation (EU) No 1060/2010 5 Climate Ratings: SN +10 °C to +32 °C ST +16 °C to +38 °C

^{4 ****} freezer compartment with -18 °C or colder

N +16 °C to +32 °C T +16 °C to +43 °C

⁶ IceMaker – automatic ice-cube maker (can be switched off) with fixed water connection 3/4" and solenoid valve (needs to be plumped in)






The **MagicEye control** keeps the temperature at exactly the level you select. It is simple and convenient to use. The **automatic SuperFrost** function quickly reduces the temperature to freeze your food while preserving the vitamins.



The distinctive **GlassLine equipment** puts the finishing touches to the high quality interior. The shelves are made of safety glass. The sectioned, slide-under glass shelf lends itself to versatile use as it can be inserted at different heights, as required.



Models in the Comfort range now feature **Comfort GlassLine**: high quality glass shelving for the door interior. Comfort GlassLine comprises a robust satin-finished safety glass shelf, railings and an elegant plastic surround. The can/bottle racks have an adjustable holder for secure storage.



The **LED ceiling light** creates a high-class lighting ambience within the refrigerator. Its beautifully designed, space-efficient housing is centrally positioned to provide a delightfully even illumination.

CNPesf 4003



Nearly all the stainless steel doors come with a **SmartSteel** surface. SmartSteel significantly reduces the visibility of finger marks and thanks to the high-quality finish of the stainless steel, is very easy-to-clean and far more scratch-resistant.



The **NoFrost system** from Liebherr provides rapid, fan-assisted, frost-free freezing for the safe, long-term storage of food. The NoFrost technology creates a much larger storage capacity and keeps the freezer constantly frost-free to make defrosting a thing of the past.

Electronic control system

- · MagicEye with LED temperature display
- · DuoCooling: Separate temperature regulation for refrigerator and freezer compartment
- · Automatic SuperFrost function, time-controlled
- · Visual and audible warning signal in case of malfunction
- · Audible door alarm
- · Control lamps for mains, alarm, SuperFrost

Fridge compartment

- · Automatic defrosting
- · Forced air cooling with fan
- · GlassLine storage shelves 1 sectioned, with slide under half shelf option (except CNP(esf) 4003)
- · Smooth, easy-to-clean compartment liner with columns for rearrangement of the glass shelves
- · Comfort GlassLine door racks with bottle and can holders
- · LED ceiling light
- · Fruit and vegetables bins, with pull-out roller system with CN(esf) 5113
- · Fruit and vegetables bins with CNP(esf) 4003
- · Bottle shelf
- · Egg tray

Freezer compartment

- · NoFrost: Automatic defrosting
- · Forced air cooling
- · FrostSafe system with completely enclosed, transparent drawers
- · VarioSpace: removable drawers and intervening glass shelves
- · Ice cube tray

Features

- · SwingLine design
- · Slimline door handles with integrated opening mechanism
- · Suitable for installation in a row of kitchen units through front ventilation
- · Height-adjustable feet at the front, transport castors and transport handles at the back
- · Reversible doors





Stainless steel with SmartSteel/silver

338 litre

115 litre

SN-T

202/75/63

2 - DuoCooling

A 371/1.016 kWh

Total net capacity Fridge compartment Freezer compartment

NoFrost fridge-freezers

Energy efficiency class energy cons. in 365 days/24 h Climate rating

Adjustable cooling circuits

Door/Side walls

Exterior dimensions in cm (h/w/d)





The **NoFrost system** from Liebherr provides rapid, fan-assisted, frost-free freezing for the safe,

long-term storage of food. The NoFrost technology creates a much larger storage capacity and keeps the freezer constantly frost-free to make defrosting a thing of the past.



The transparent vegetable bins running on rollers are designed to provide a clear view of the stored



The bottle shelf is a practical and elegant solution for storing drinks. As many as five bottles

food – sliding out effortlessly on the roller system. can be chilled and stored neatly.







CN 5113 Comfort



338 litre
115 litre
(A*) 371/1.016 kWh
SN-T
202/75/63
2 - DuoCooling
white/white

CNPesf 4003 Comfort

233 litre
89 litre
△ 242/0.662 kWh ¹
SN-T
201.1/60/63 1
2 - DuoCooling
Stainless steel with SmartSteel / silver

CNP 4003 Comfort

233 litre
89 litre
△A ** 242/0.662 kWh ¹
SN-T
201.1/60/63 1
2 - DuoCooling
white/white

¹ To achieve the indicated energy consumption level, the wall spacers provided with the appliance must be used. These increase the appliance depth by approximately 3.5 cm. If the wall spacers are not used, the appliance will remain fully functional, but will have a slightly higher energy consumption level.

Electronic control system

- · MagicEye with LED temperature display
- · DuoCooling: Separate temperature regulation for refrigerator and freezer compartment
- · Automatic SuperFrost function, time-controlled
- · Visual and audible warning signal in case of malfunction
- · Audible door alarm
- · Control lamps for mains, alarm, SuperFrost

Fridge compartment

- · Automatic defrosting
- · Forced air cooling with fan
- GlassLine storage shelves 1 sectioned, with slide under half shelf option
- · Smooth, easy-to-clean compartment liner with columns for rearrangement of the glass shelves
- Comfort GlassLine door racks with bottle and can holders
- · LED ceiling light (except CNsl 3033)
- · LED lighting with CNsI 3033
- Fruit and vegetables bins, with pull-out roller system (except CNsI 3033)
- · Fruit and vegetables bins with CNsl 3033
- · Bottle shelf
- · Egg tray

Freezer compartment

- · NoFrost: Automatic defrosting
- · Forced air cooling
- FrostSafe system with completely enclosed, transparent drawers
- · VarioSpace: removable drawers and intervening glass shelves
- $\cdot \text{ lce cube tray} \\$

Features

- · SwingLine design
- · Slimline door handles with integrated opening mechanism
- Suitable for installation in a row of kitchen units through front ventilation
- · Height-adjustable feet at the front, transport castors and transport handles at the back
- · Reversible doors

Smart





Models in the Comfort

range now feature **Comfort**

GlassLine: high quality

glass shelving for the door

interior. Comfort GlassLine comprises a robust satin-

finished safety glass shelf, railings and an elegant

plastic surround. The can/bottle racks have an

adjustable holder for secure storage.



The high performance

forced air system ensures

rapid cooling of food

and an even temperature

throughout the entire internal space. Door contact

switches turn off the fan when the door is opened,

which saves valuable energy and prevents warmer

external air from entering the refrigerator.



Freezer drawers and

glass shelves can be

removed. VarioSpace -

the practical storage

solution for larger produce.

NoFrost fridge-freezers

Total net capacity Fridge compartment
Freezer compartment

Energy efficiency class energy cons. in 365 days/24 h

Climate rating

Exterior dimensions in cm (h/w/d)

Adjustable cooling circuits

Door/Side walls



227 litre
121 litre
A ^{**} 265/0.726 kWh ¹
SN-T
201.1/60/63 1
2 - DuoCooling
Stainless steel with SmartSteel/silver

No At Cooling

227 litre
227 1100
121 litre
A ⁺ 265/0.726 kWh ¹
SN-T
201.1/60/63 1
2 - DuoCooling
white/white



227 litre
88 litre
A ** 239/0.654 kWh ¹
SN-T
181.7/60/63 ¹
2 - DuoCooling
Stainless steel with SmartSteel/silver



227 litre
88 litre
A ⁺⁺ 239/0.654 kWh ¹
SN-T
181.7/60/63 ¹
2 - DuoCooling
white/white



194 litre
78 litre
<a>⚠ 269/0.736 kWh
SN-ST
180/55/62.9
2 - DuoCooling
silver/silver

¹ To achieve the indicated energy consumption level, the wall spacers provided with the appliance must be used. These increase the appliance depth by approximately 3.5 cm. If the wall spacers are not used, the appliance will remain fully functional, but will have a slightly higher energy consumption level.

Electronic control system

- · MagicEye with LED temperature display
- · Automatic SuperFrost function, time-controlled
- · Visual and audible warning signal in case of malfunction
- · Audible door alarm
- · Control lamps for mains, alarm, SuperFrost

Fridge compartment

- Automatic defrosting
- · GlassLine storage shelves 1 sectioned, with slide under half shelf option
- · Comfort GlassLine door racks with bottle and can holders
- · Smooth, easy-to-clean compartment liner with columns for rearrangement of the glass shelves
- · LED ceiling light (except CUN 3033)
- · LED lighting with CUN 3033
- · Fruit and vegetable bins
- · Bottle shelf
- Egg tray


Freezer compartment

- · NoFrost: Automatic defrosting
- · FrostSafe system with completely enclosed, transparent drawers
- · VarioSpace: removable drawers and intervening glass shelves
- · Ice cube tray

Features

- · SwingLine design
- · Slimline door handles with integrated opening mechanism (except CUN 3033)
- · Ergonomic handles with CUN 3033
- · Suitable for installation in a row of kitchen units through front ventilation
- · Height-adjustable feet at the front, transport castors and transport handles at the back
- · Reversible doors







The **NoFrost system** from Liebherr provides rapid, fan-assisted, frost-free freezing for the safe,

creates a much larger storage capacity and keeps the temperature to freeze your food while preserving the freezer constantly frost-free to make defrosting the vitamins. a thing of the past.



The MagicEye control keeps the temperature at exactly the level you select. It is simple and convenient

long-term storage of food. The NoFrost technology to use. The **SuperFrost function** quickly reduces



Nearly all the stainless steel doors come with a SmartSteel surface. SmartSteel significantly

reduces the visibility of finger marks and thanks to the high-quality finish of the stainless steel, is very easy-to-clean and far more scratch-resistant.





NoFrost fridge-freezers

Total net capacity Fridge compartment Freezer compartment

Energy efficiency class energy cons. in 365 days/24 h Climate rating

Exterior dimensions in cm (h/w/d)

Adjustable cooling circuits

Door/Side walls

CUNesf 3923 Comfort





228 litre	
121 litre	
SN-T	
201.1/60/63	
1	
Stainless steel with SmartSteel/silver	

CUN 3923 Comfort





228 litre
121 litre
SN-T
201.1/60/63
1
white/white

CUN 3033 Comfort





196 litre 78 litre (A*) 270/0.738 kWh SN-ST 180/55/62.9 1 white/white

27























Type/model numbers	CNesf 5113	CN 5113	CNPesf 4003	CNP 4003	CNPesf 3913	CNP 3913	CNPesf 3513	CNP 3513	CNsl 3033	CUNesf 3923	CUN 3923	CUN 3033
	Comfort	Comfort	Comfort	Comfort	Comfort	Comfort	Comfort	Comfort	Comfort	Comfort	Comfort	Comfort
Model classification ¹	07	07	07	07	07	07	07	07	07	07	07	07
Energy efficiency class	(A*)	(A ⁺)	(A**) 2	(A ⁺⁺) ²	(A**) 2	(A ⁺⁺) ²	(A**) 2	△A ** ²	(A ⁺)	<u>A</u>	(A [†])	(A*)
Energy consum. in 365 days/24 h ³	371/1.016 kWh	371 / 1.016 kWh	242/0.662 kWh ²	242/0.662 kWh ²	265/0.726 kWh ²	265/0.726 kWh ²	239/0.654 kWh ²	239/0.654 kWh ²	269/0.736 kWh	338/0.925 kWh	338/0.925 kWh	270/0.738 kWh
Total net capacity	453 litre	453 litre	322 litre	322 litre	348 litre	348 litre	315 litre	315 litre	272 litre	349 litre	349 litre	274 litre
Fridge compartment	338 litre	338 litre	233 litre	233 litre	227 litre	227 litre	227 litre	227 litre	194 litre	228 litre	228 litre	196 litre
Freezer compartment	115 litre	115 litre	89 litre	89 litre	121 litre	121 litre	88 litre	88 litre	78 litre	121 litre	121 litre	78 litre
Star coding ⁴	* * * *	****	* * * *	* * * *	****	* * * *	****	* * * *	* * * *	* * * *	****	* * * *
Storage time during malfunctions	30 h	30 h	17 h	17 h	25 h	25 h	25 h	25 h	18 h	25 h	25 h	18 h
Freezing capacity in 24 hours	14 kg	14 kg	10 kg	10 kg	16 kg	16 kg	16 kg	16 kg	10 kg	16 kg	16 kg	10 kg
Climate rating ⁵	SN-T	SN-T	SN-T	SN-T	SN-T	SN-T	SN-T	SN-T	SN-ST	SN-T	SN-T	SN-ST
Noise level	42 dB(A)	42 dB(A)	40 dB(A)	40 dB(A)	40 dB(A)	40 dB(A)	40 dB(A)	40 dB(A)	42 dB(A)	42 dB(A)	42 dB(A)	43 dB(A)
Voltage	220-240V~	220-240V~	220-240V~	220-240V~	220-240V~	220-240V~	220-240V~	220-240V~	220-240V~	220-240V~	220-240V~	220-240V~
Connection rating	1.5 A	1.0 A	1.4 A	1.0 A	1.4 A	1.4 A	1.4 A	1.4 A	1.0 A	1.4 A	1.4 A	1.0 A
Fridge compartment												
Defrosting	Automatic	Automatic	Automatic	Automatic	Automatic	Automatic	Automatic	Automatic	Automatic	Automatic	Automatic	Automatic
Interior light	LED ceiling light	LED ceiling light	LED ceiling light	LED ceiling light	LED ceiling light	LED ceiling light	LED ceiling light	LED ceiling light	LED	LED ceiling light	LED ceiling light	LED
Fruit and vegetable bins	2	2	2	2	2	2	2	2	2	2	2	2
running on rollers	•	•			•	•	•	•				
Bottle shelf	Bottle shelf	Bottle shelf	Bottle shelf	Bottle shelf	Bottle shelf	Bottle shelf	Bottle shelf	Bottle shelf	Bottle shelf	Bottle shelf	Bottle shelf	Bottle shelf
GlassLine Door interior	Comfort	Comfort	Comfort	Comfort	Comfort	Comfort	Comfort	Comfort	Comfort	Comfort	Comfort	Comfort
Freezer compartment												
NoFrost/SmartFrost	NoFrost	NoFrost	NoFrost	NoFrost	NoFrost	NoFrost	NoFrost	NoFrost	NoFrost	NoFrost	NoFrost	NoFrost
Defrosting	Automatic	Automatic	Automatic	Automatic	Automatic	Automatic	Automatic	Automatic	Automatic	Automatic	Automatic	Automatic
Ice cube tray	•	•			•	•	•	•	•	•	•	•
Dimensions												
Height/Width/Depth in cm	202/75/63	202/75/63	201.1/60/63 ²	201.1/60/63 ²	201.1/60/63 ²	201.1/60/63 ²	181.7/60/63 ²	181.7/60/63 ²	180/55/62.9	201.1/60/63	201.1/60/63	180/55/62.9
Features												
Slimline door handles	•	•	•	•	•	•	•	•	•	•	•	•
with integr. opening mechanism	•	•	•	•	•	•	•	•	•	•	•	
SmartSteel	•		•		•		•			•		
Electronic control	•	•	•	•	•	•	•	•	•	•	•	•
Design	SwingLine	SwingLine	SwingLine	SwingLine	SwingLine	SwingLine	SwingLine	SwingLine	SwingLine	SwingLine	SwingLine	SwingLine
Accessories (see pages 96–99)	01, 05	01, 05	01, 05, 06	01, 05, 06	01, 05, 06	01, 05, 06	01, 05, 06	01, 05, 06	01, 05	01, 05, 06	01, 05, 06	01, 05

5 Climate Ratings: **SN** +10 °C to +32 °C **ST** +16 °C to +38 °C 3 Commission Delegated Regulation (EU) No 1060/2010 4 **** freezer compartment with -18 °C or colder **N** +16 °C to +32 °C **T** +16 °C to +43 °C

¹ Model classification 07: Fridge-freezers (4-star freezer compartment) 2 To achieve the indicated energy consumption level, the wall spacers provided with the appliance must be used. These increase the appliance depth by approximately 3.5 cm. If the wall spacers are not used, the appliance will remain fully functional, but will have a slightly higher energy consumption level.







Foraccini

CP 4023

The MagicEye control keeps the temperature at exactly the level you select. It is simple and convenient to use. The automatic SuperFrost function quickly reduces the temperature to freeze your food while preserving the vitamins.



The **bottle shelf** is a practical and elegant solution for storing drinks. As many as five bottles can be chilled and stored neatly.



Models in the Comfort range now feature Comfort GlassLine: high quality glass shelving for the door interior. Comfort GlassLine comprises a robust satin-finished safety glass shelf, railings and an elegant plastic surround. The can/bottle racks have an adjustable holder for secure storage.



The **LED ceiling light** creates a high-class lighting ambience within the refrigerator. Its beautifully designed, space-efficient housing is centrally positioned to provide a delightfully even illumination.



Nearly all the stainless steel doors come with a **SmartSteel** surface. SmartSteel significantly reduces the visibility of finger marks and thanks to the high-quality finish of the stainless steel, is very easy-to-clean and far more scratch-resistant.



With the **SmartFrost technology**, ice build-up is greatly reduced. This makes defrosting rarely necessary. The interior walls of the freezer compartment are very smooth and easy-to-clean. Freezer drawers and glass shelves made of safety glass can be removed easily.



SmartFrost fridge-freezers

Electronic control system

- · MagicEye with LED temperature display
- · DuoCooling: Separate temperature regulation for refrigerator and freezer compartment
- · Automatic SuperFrost function, time-controlled
- Visual and audible warning signal in case of malfunction
- · Control lamps for mains, alarm, SuperFrost

Fridge compartment

- Automatic defrosting
- GlassLine storage shelves 1 sectioned, with slide under half shelf option
- · Comfort GlassLine door racks with bottle and can holders
- · Smooth, easy-to-clean compartment liner with columns for rearrangement of the glass shelves
- · LED ceiling light
- · Fruit and vegetable bins
- · Bottle shelf
- Egg tray

Freezer compartment

- · SmartFrost: Easy defrosting with smooth and easy-to-clean interior
- · FrostSafe system with completely enclosed, transparent drawers
- · VarioSpace: removable drawers and intervening glass shelves
- \cdot lce cube tray

Features

- · SwingLine design
- · Slimline door handles with integrated opening mechanism
- · Suitable for installation in a row of kitchen units through front ventilation
- · Height-adjustable feet at the front, transport castors and transport handles at the back
- · Reversible doors



The **LED ceiling light** creates a high-class lighting ambience within the refrigerator. Its beautifully

designed, space-efficient housing is centrally positioned to provide a delightfully even illumination.



Liebherr's BlackSteel combines modern design with timeless elegance. The premium SmartSteel

finish not only significantly reduces the visibility of fingerprints and is extremely easy to clean, but also offers a new level of scratch resistance.



Compared to other static freezers, Liebherr's **SmartFrost technology** freezes food faster, and

reduces ice build-up, making defrosting simpler and quicker. It also provides a more flexible storage area with greater capacity and improved energy consumption for lower running costs.











SmartFrost fridge-freezers

Total net capacity Fridge compartment
Freezer compartment

Energy efficiency class energy cons. in 365 days/24 h

Climate rating

Exterior dimensions in cm (h/w/d)

Adjustable cooling circuits

Door/Side walls



276 litre
90 litre
A ^{**} 244/0.668 kWh ¹
SN-T
201.1/60/63.1 1
2 - DuoCooling
Stainless steel with SmartSteel/silver



276 litre
90 litre
△ 244/0.668 kWh ¹
SN-T
201.1/60/63.1 1
2 - DuoCooling
white/white

CP 3813 Comfort

229 litre
90 litre
△ 153/0.419 kWh ¹
SN-T
201.1/60/63.1 1
2 - DuoCooling
white/white

CPbs 3413 Comfort

188 litre
90 litre
(A*** 145/0.396 kWh 1
SN-T
181.7/60/63.1 ¹
2 - DuoCooling
BlackSteel with SmartSteel/BlackSteel with SmartSteel

CP 3413 Comfort

	188 litre
	90 litre
	⟨ A ^{***} 145/0.396 kWh ¹
	SN-T
	181.7/60/63.1 ¹
	2 - DuoCooling
l	white/white





The distinctive GlassLine equipment puts the finishing touches to the high quality interior. The

shelves are made of safety glass. The sectioned, slide-under glass shelf lends itself to versatile use as it can be inserted at different heights, as required.



Models in the Comfort range now feature Comfort GlassLine: high quality glass shelving for

the door interior. Comfort GlassLine comprises a robust satin-finished safety glass shelf, railings and an elegant plastic surround. The can/bottle racks have an adjustable holder for secure storage.



Freezer drawers and glass shelves can be removed. VarioSpace the practical storage

solution for larger produce.

Mechanic control system

· CoolPlus function

Fridge compartment

- Automatic defrosting
- · GlassLine storage shelves 1 sectioned, with slide under half shelf option
- · Comfort GlassLine door racks with bottle and can holders
- · Smooth, easy-to-clean compartment liner with columns for rearrangement of the glass shelves
- · LED lighting
- · Fruit and vegetable bins
- · Bottle shelf
- · Egg tray

Freezer compartment

- · SmartFrost: Easy defrosting with smooth and easy-to-clean interior
- · FrostSafe system with completely enclosed, transparent drawers
- · VarioSpace: removable drawers and intervening glass shelves
- · Ice cube tray

Features

- · SwingLine design
- · Aluminium door handles with integrated opening mechanism
- · Suitable for installation in a row of kitchen units through front ventilation
- · Height-adjustable feet at the front
- Reversible doors







SmartFrost fridge-freezers

Total net capacity Fridge compartment Freezer compartment

Energy efficiency class energy cons. in 365 days/24 h Climate rating

Exterior dimensions in cm (h/w/d) Adjustable cooling circuits

Door/Side walls

CUfr 3311







210 litre	210 litre	210 litre
34 litre	84 litre	84 litre
A ⁺⁺ 210/0.575 kWh ¹	A ** 210/0.575 kWh ¹	A ** 210/0.575 kWh ¹
SN-ST	SN-ST	SN-ST
181.2/55/62.9 ¹	181.2/55/62.9 ¹	181.2/55/62.9 ¹
I	1	1
FireRed/FireRed	WaterBlue/WaterBlue	AvocadoGreen/AvocadoGreen

¹ To achieve the indicated energy consumption level, the wall spacers provided with the appliance must be used. These increase the appliance depth by approximately 3.5 cm. If the wall spacers are not used, the appliance will remain fully functional, but will have a slightly higher energy consumption level.

SmartFrost fridge-freezers

Mechanic control system

· CoolPlus function

Fridge compartment

- · Automatic defrosting
- GlassLine storage shelves 1 sectioned, with slide under half shelf option
- · Comfort GlassLine door racks with bottle and can holders
- Smooth, easy-to-clean compartment liner with columns for rearrangement of the glass shelves
- · LED lighting
- · Fruit and vegetable bins
- · Bottle shelf
- · Egg tray

Freezer compartment

- · SmartFrost: Easy defrosting with smooth and easy-to-clean interior
- · FrostSafe system with completely enclosed, transparent drawers
- · VarioSpace: removable drawers and intervening glass shelves
- · Ice cube tray

Features

- · SwingLine design
- · Slimline door handles with integrated opening mechanism
- · Suitable for installation in a row of kitchen units through front ventilation
- · Height-adjustable feet at the front
- Transport castors and transport handles at the back with CUP(sl) 3221
- · Reversible doors





Compared to other static freezers, Liebherr's SmartFrost technology freezes food faster, and

reduces ice build-up, making defrosting simpler and quicker. It also provides a more flexible storage area with greater capacity and improved energy consumption for lower running costs.



LED interior light provides optimal illumination of the refrigerator compartment.



Models in the Comfort range now feature **Comfort GlassLine**: high quality glass shelving for the door

interior. Comfort GlassLine comprises a robust satinfinished safety glass shelf, railings and an elegant plastic surround. The can/bottle racks have an adjustable holder for secure storage.





SmartFrost fridge-freezers

Total net capacity Fridge compartment
Freezer compartment

Energy efficiency class energy cons. in 365 days/24 h **Climate rating**

Exterior dimensions in cm (h/w/d)

Adjustable cooling circuits

Door/Side walls

CUef 3311



210 litre	
84 litre	
A ^{**} 210/0.575 kWh ¹	
SN-ST	
181.2/55/62.9 ¹	
1	
Stainless steel with SmartSteel/silver	

CUPsi 3221 Comfort



196 litre
84 litre
A** 216/0.590 kWh ¹
SN-T
181.7/60/62.9 ¹
1
silver/silver

CUP 3221 Comfort



196 litre
84 litre
(A**) 216/0.590 kWh ¹
SN-T
181.7/60/62.9 ¹
1
white/white

¹ To achieve the indicated energy consumption level, the wall spacers provided with the appliance must be used. These increase the appliance depth by approximately 3.5 cm. If the wall spacers are not used, the appliance will remain fully functional, but will have a slightly higher energy consumption level.

SmartFrost fridge-freezers

Mechanic control system

· CoolPlus function

Fridge compartment

- · Automatic defrosting
- · GlassLine storage shelves 1 sectioned, with slide under half shelf option
- · Comfort GlassLine door racks with bottle and can holders
- · Smooth, easy-to-clean compartment liner with columns for rearrangement of the glass shelves
- · LED lighting
- · Fruit and vegetable bins
- · Bottle shelf
- · Egg tray

Freezer compartment

- · SmartFrost: Easy defrosting with smooth and easy-to-clean interior
- · FrostSafe system with completely enclosed, transparent drawers
- · VarioSpace: removable drawers and intervening glass shelves
- · Ice cube tray

Features

- · SwingLine design
- · Slimline door handles with integrated opening mechanism (except CU 2811/2311)
- · Ergonomic handles with CU 2811/2311
- · Suitable for installation in a row of kitchen units through front ventilation

SmartFrost fridge-freezers

Total net capacity Fridge compartment

Exterior dimensions in cm (h/w/d)

Adjustable cooling circuits

Climate rating

Door/Side walls

Freezer compartment

Energy efficiency class energy cons. in 365 days/24 h

- · Height-adjustable feet at the front
- · Reversible doors









The practical and

easy-to-clean vegetable

compartments provides

plenty of space for

storing fruit and vegetables.



CUsl 2811



210 litre
53 litre
A ⁺⁺ 191 / 0.523 kWh ¹
SN-ST
161.2/55/62.9 ¹
1
silver/silver

CUef 2811



1

210 litre
53 litre
(A** 191/0.523 kWh 1
SN-ST
161.2/55/62.9 ¹
1
Stainless steel with SmartSteel/silver

CU 2811



210 litre
53 litre
<a>™ 191 / 0.523 kWh ¹
SN-ST
161.2/55/62.9 ¹
1
white/white

The distinctive GlassLine

equipment puts the

finishing touches to the

high quality interior. The

shelves are made of safety glass. The sectioned,

slide-under glass shelf lends itself to versatile

use as it can be inserted at different heights, as

required.

CUsl 2311



155 litre
53 litre
A → 176/0.481 kWh ¹
SN-ST
137.2/55/62.9 ¹
1
silver/silver
137.2/55/62.9 ¹

The **bottle shelf** is the

practical and elegant

can be chilled and stored neatly.

answer for storing drinks.

As many as five bottles



155 litre 53 litre (A** 176/0.481 kWh 1 SN-ST 137.2/55/62.9 1 1 white/white

¹ To achieve the indicated energy consumption level, the wall spacers provided with the appliance must be used. These increase the appliance depth by approximately 3.5 cm. If the wall spacers are not used, the appliance will remain fully functional, but will have a slightly higher energy consumption level.



























Type/model numbers	CPesf 4023 Comfort	CP 3813 Comfort	CPbs 3413 Comfort	CUfr 3311	CUwb 3311	CUag 3311	CUef 3311	CUPsi 3221 Comfort	CUsl 2811	CUef 2811	CU 2811	CUsl 2311	CU 2311
Also available in white as	CP 4023		CP 3413					CUP 3221					
Model classification ¹	07	07	07	07	07	07	07	07	07	07	07	07	07
Energy efficiency class	△A ** ²	△A *** ²	△A *** ²	△A ** ²	△A ** ²	△A ** ²	△A ** ²	△A** ²	△A ** ²	△A ** ²	△A ** ²	△A ** ²	△A ** ²
Energy consum. in 365 days/24 h ³	244/0.668 kWh ²	153/0.419 kWh ²	145/0.396 kWh ²	210/0.575 kWh ²	210/0.575 kWh ²	210/0.575 kWh ²	210/0.575 kWh ²	216/0.590 kWh ²	191/0.523 kWh ²	191/0.523 kWh ²	191/0.523 kWh ²	176/0.481 kWh ²	176/0.481 kWh ²
Total net capacity	366 litre	319 litre	278 litre	294 litre	294 litre	294 litre	294 litre	280 litre	263 litre	263 litre	263 litre	208 litre	208 litre
Fridge compartment	276 litre	229 litre	188 litre	210 litre	210 litre	210 litre	210 litre	196 litre	210 litre	210 litre	210 litre	155 litre	155 litre
Freezer compartment	90 litre	90 litre	90 litre	84 litre	53 litre								
Star coding ⁴	* * * *	* * * *	* * * *	****	****	****	****	* * * *	****	* * * *	****	****	****
Storage time during malfunctions	25 h	29 h	29 h	27 h	25 h								
Freezing capacity in 24 hours	12 kg	12 kg	12 kg	4 kg	4 kg	4 kg	4 kg	4 kg	4 kg	4 kg	4 kg	4 kg	4 kg
Climate rating ⁵	SN-T	SN-T	SN-T	SN-ST	SN-ST	SN-ST	SN-ST	SN-T	SN-ST	SN-ST	SN-ST	SN-ST	SN-ST
Noise level	39 dB(A)	38 dB(A)	38 dB(A)	39 dB(A)	39 dB(A)	39 dB(A)	39 dB(A)	41 dB(A)	39 dB(A)				
Voltage	220-240V~												
Connection rating	1.0 A												
Fridge compartment													
Defrosting	Automatic												
Interior light	LED ceiling light	LED ceiling light	LED ceiling light	LED									
Fruit and vegetable bins	2	2	2	2	2	2	2	2	2	2	2	2	2
Bottle shelf	Bottle shelf	Bottle shelf	Bottle shelf	Bottle shelf	Bottle shelf	Bottle shelf	Bottle shelf	Bottle shelf	Bottle shelf	Bottle shelf	Bottle shelf		
GlassLine Door interior	Comfort												
Freezer compartment													
NoFrost/SmartFrost	SmartFrost												
Defrosting	Manual												
CoolPlus				•	•	•	•	•	•	•	•	•	•
Ice cube tray	•	•	•	•	•	•	•	•	•	•	•	•	•
Dimensions													
Height/Width/Depth in cm	201.1/60/63.1 ²	201.1/60/63.1 ²	181.7/60/63.1 ²	181.2/55/62.9 ²	181.2/55/62.9 ²	181.2/55/62.9 ²	181.2/55/62.9 ²	181.7/60/62.9 ²	161.2/55/62.9 ²	161.2/55/62.9 ²	161.2/55/62.9 ²	137.2/55/62.9 ²	137.2/55/62.9 ²
Features													
Slimline door handles	•	•	•	•	•	•	•	•	•	•	•	•	•
with integr. opening mechanism	•	•	•	•	•	•	•	•	•	•		•	
SmartSteel	•		•				•			•			
Electronic control	•	•	•										
Design	SwingLine												
							_						
Accessories (see pages 96–99)	01, 05, 06	01, 05, 06	01, 05, 06	01, 05	01, 05	01, 05	01, 05	01, 05	01, 05	01, 05	01, 05	01, 05	01, 05
(222 223 223 223	,,	, , , , , , ,	. ,,	,	,	. ,	. ,	. ,	. ,	. ,		. ,	. ,

¹ Model classification 07: Fridge-freezers (4-star freezer compartment)

5 Climate Ratings: **SN** +10 °C to +32 °C **ST** +16 °C to +38 °C **N** +16 °C to +32 °C **T** +16 °C to +43 °C

 $^{{\}bf 2} \ {\hbox{To achieve the indicated energy consumption level, the wall spacers provided with the appliance must} \\ {\hbox{be used. These increase the appliance depth by approximately 3.5 cm. If the wall spacers are not used,} \\$ the appliance will remain fully functional, but will have a slightly higher energy consumption level.

³ Commission Delegated Regulation (EU) No 1060/2010

^{4 ****} freezer compartment with -18 °C or colder

Top mount NoFrost CTNes 4753 Premium fridge-freezer 329 litre Total net capacity Fridge compartment Freezer compartment 84 litre Energy efficiency class energy cons. in 365 days/24 h **▲** 339/0.928 kWh SN-T Climate rating Exterior dimensions in cm (h/w/d) 186/75/63 Adjustable cooling circuits 2 - DuoCooling Door/Side walls Stainless steel with SmartSteel/stainless steel

Top mount fridge-freezers



NoFrost

The NoFrost system from Liebherr provides rapid, fan-assisted, frost-free freezing for the safe, long-term storage of food. The NoFrost technology creates a much larger storage capacity and keeps the freezer constantly frost-free to make defrosting a thing of the past.



Automatic SuperFrost

The SuperFrost function makes freezing simple by quickly reducing the temperature in the freezer compartment ensuring fast freezing of your fresh produce, preserving vitamin and mineral content in the process.



I FD light

LED interior light provides optimal illumination of the refrigerator compartment.



GlassLine interior

The distinctive Premium GlassLine equipment puts the finishing touches to the overall impression of high quality conveyed by the interior. The shelves are made of safety glass, as are the racks with stainless steel trims in the door interior. The sectioned, slide-under glass shelf lends itself to versatile use as it can be inserted at different heights, as required.



Bottle shelf

The bottle shelf is the practical and elegant answer for storing drinks. As many as five bottles can be chilled and stored neatly.



Vegetable compartment

The practical and easy-to-clean vegetable compartment provides plenty of space for storing fruit and vegetables.

Top mount SmartFrost fridge-freezers

Mechanic control system

Fridge compartment

- Automatic defrosting
- · GlassLine storage shelves
- · Comfort GlassLine door rack with bottle and can holders
- · Smooth, easy-to-clean compartment liner with columns for rearrangement of the glass shelves
- · LED lighting
- · 1 large fruit and vegetable bin
- · Egg tray

Freezer compartment

- · SmartFrost: Easy defrosting with smooth and easy-to-clean interior
- · Ice cube tray

Features

- · SwingLine design
- · Recessed grips
- · Suitable for installation in a row of kitchen units through front ventilation
- · Reversible doors



Top mount SmartFrost fridge-freezers

Total net capacity Fridge compartment
Freezer compartment

Energy efficiency class energy cons. in 365 days/24 h

Climate rating

Exterior dimensions in cm (h/w/d)

Adjustable cooling circuits

Door/Side walls



216 litre
52 litre
(AT) 201/0.549 kWh 1
SN-T
157.1/55/63 1
1
white/white



LED interior light provides optimal illumination of the refrigerator compartment.



The distinctive GlassLine equipment puts the finishing touches to the high quality interior. The

shelves are made of safety glass. The sectioned, slide-under glass shelf lends itself to versatile use as it can be inserted at different heights, as required.



The 55-cm-wide Top Freezers door interiors are fitted with superb-quality glass fittings — **Comfort**

GlassLine. Shelves to accommodate preservatives and bottles have a satin-finished, safety glass base and a stylish plastic surround, with an adjustable bottle holder.





CTPsl	2521	Comfort



187 litre
44 litre
A ⁺⁺ 187/0.510 kWh ¹
SN-T
140.1/55/63 ¹
1
silver/silver

CTP 2521 Comfort



187 litre
44 litre
△A ** 187/0.510 kWh ¹
SN-T
140.1/55/63 ¹
1
white/white

CTP 2121 Comfort

151 litre
44 litre
(A** 176/0.480 kWh 1
SN-T
124.1/55/63 ¹
1
white/white

¹ To achieve the indicated energy consumption level, the wall spacers provided with the appliance must be used. These increase the appliance depth by approximately 3.5 cm. If the wall spacers are not used, the appliance will remain fully functional, but will have a slightly higher energy consumption level.











Type/model numbers	CTNes 4753	CTP 2921	CTPsl 2521	CTP 2521	CTP 2121	
.,,,,,,,,,,,,,,,,,,,,,,,,,,,,,,,,,,,,,,	Premium	Comfort	Comfort	Comfort	Comfort	
Model classification ¹	07	07	07	07	07	
Energy efficiency class	(A [*])	⟨ A **] ²	⟨A ** ²	⟨A ⁺⁺ ²	△A ** ²	
Energy consum. in 365 days/24 h ³	339/0.928 kWh	201/0.549 kWh ²	187/0.510 kWh ²	187/0.510 kWh ²	176/0.480 kWh ²	
Total net capacity	413 litre	268 litre	231 litre	231 litre	195 litre	
Fridge compartment	329 litre	216 litre	187 litre	187 litre	151 litre	
Freezer compartment	84 litre	52 litre	44 litre	44 litre	44 litre	
Star coding ⁴	****	****	****	* * * *	****	
Storage time during malfunctions	24 h	24 h	22 h	22 h	22 h	
Freezing capacity in 24 hours	11 kg	4 kg	4 kg	4 kg	4 kg	
Climate rating ⁵	SN-T	SN-T	SN-T	SN-T	SN-T	
Noise level	43 dB(A)	40 dB(A)	40 dB(A)	40 dB(A)	40 dB(A)	
Voltage	220-240V~	220-240V~	220-240V~	220-240V~	220-240V~	
Connection rating	1.0 A	1.0 A	1.0 A	1.0 A	1.0 A	
Fridge compartment						
Defrosting	Automatic	Automatic	Automatic	Automatic	Automatic	
Forced air system	•					
Interior light	LED	LED	LED	LED	LED	
Fruit and vegetable bins	2	1	1	1	1	
Bottle shelf	Bottle shelf					
GlassLine Door interior	Premium	Comfort	Comfort	Comfort	Comfort	
VarioBoxes	•					
Freezer compartment						
NoFrost/SmartFrost	NoFrost	SmartFrost	SmartFrost	SmartFrost	SmartFrost	
Defrosting	Automatic	Manual	Manual	Manual	Manual	
SuperFrost	time-controlled					
Ice cube tray	•	•	•	•	•	
Dimensions						
Height/Width/Depth in cm	186/75/63	157.1/55/63 ²	140.1/55/63 ²	140.1/55/63 ²	124.1/55/63 ²	
Features						
Slimline door handles	•					
with integr. opening mechanism	•					
SmartSteel	•					
Electronic control	•					
Design	SwingLine	SwingLine	SwingLine	SwingLine	SwingLine	
Accessories (see pages 96–99)	01, 16, 17	01	01	01	01	

¹ Model classification 07: Fridge-freezers (4-star freezer compartment)

3 Commission Delegated Regulation (EU) No 1060/2010
4 **** freezer compartment with -18 °C or colder 5 Climate Ratings: SN +10 °C to +32 °C ST +16 °C to +38 °C N +16 °C to +32 °C T +16 °C to +43 °C

² To achieve the indicated energy consumption level, the wall spacers provided with the appliance must be used. These increase the appliance depth by approximately 3.5 cm. If the wall spacers are not used, the appliance will remain fully functional, but will have a slightly higher energy consumption level.



Upright fridges



The elegant and precise **MagicEye control** with its visual temperature display keeps the temperature at exactly the level you select. The clear arrangement of the function buttons makes for easy and convenient use. **The SuperCool** function lowers the refrigerator temperature down to as far as +2°C – ideal for rapidly cooling freshly stored food.



The high performance forced air system ensures rapid cooling of food and an even temperature throughout the entire internal space. Door contact switches turn off the fan when the door is opened, which saves valuable energy and prevents warmer external air from entering the refrigerator.




Models in the Comfort range now feature Comfort GlassLine: high quality glass shelving for the door interior. Comfort GlassLine comprises a robust satin-finished safety glass shelf, railings and an elegant plastic surround. The can/bottle racks have an adjustable holder for secure storage.



The **bottle shelf** is a practical and elegant solution for storing drinks. As many as five bottles can be chilled and stored neatly.



The distinctive **GlassLine equipment** in Comfort models puts the finishing touches to the overall impression of high quality conveyed by the interior. The shelves are made of safety glass. The sectioned, slide-under glass shelf lends itself to versatile use as it can be inserted at different heights, as required.



Liebherr have redefined energy saving with the innovative A+ and A++ fridges. Use of the latest electronics combined with a highly efficient refrigerating system enables the energy consumption to be significantly reduced. This super energy-saving solution actively contributes to environmental conservation.

Electronic control system

- · MagicEye control with LED temperature display with KP(esf) 4220 and KP(esf) 3620
- · MagicEye with LCD visual temperature display with KP 3120
- · Automatic SuperCool function
- · Control lamps for mains and SuperCool

Fridge compartment

- Automatic defrosting
- · Forced air cooling with fan
- · GlassLine storage shelves 1 sectioned, with slide under half shelf option
- · Comfort GlassLine storage racks with bottle and can holders
- · Smooth, easy-to-clean compartment liner with columns for rearrangement of the glass shelves
- · LED ceiling light with KP(esf) 4220 and KP(esf) 3620
- · LED lighting with KP 3120
- · Fruit and vegetable bins mounted on telescopic rails with KP(esf) 4220 and KP(esf) 3620
- · Fruit and vegetable bins with KP 3120
- · Bottle shelf
- · Egg tray

Features

- · SwingLine design
- · Slimline door handle with integrated opening mechanism
- · Suitable for installation in a row of kitchen units through front ventilation
- · Height-adjustable feet at the front, transport castors and transport handles at the back
- · Reversible doors







Smart

Steel

The high performance

forced air system ensures

rapid cooling of food

and an even temperature

throughout the entire internal space. Door contact

switches turn off the fan when the door is opened,

which saves valuable energy and prevents warmer

external air from entering the refrigerator.



The transparent vegetable

bins extend on smooth-

running telescopic rails

and can be conveniently

removed at a door opening angle of 90°.



KP 3120 Comfort

(A** 109/0.296 kWh 1

144.7/60/63.1 1

white/white

297 litre

SN-T

Upright fridges

Door/Side walls

Total net capacity Fridge compartment Energy efficiency class energy cons. in 365 days/24 h Climate rating Exterior dimensions in cm (h/w/d) Adjustable cooling circuits



383 litre
A [™] 116/0.316 kWh ¹
SN-T
185.2/60/63 ¹
1
Stainless steel with SmartSteel/silver

KP 4220 Comfort



383 litre
△A ** 116/0.316 kWh ¹
SN-T
185.2/60/63 ¹
1
white/white

KPesf 3620 Comfort



339 litre
△A ** 112/0.306 kWh ¹
SN-T
165.5/60/63 ¹
1
Stainless steel with SmartSteel/silver

KP 3620 Comfort



339 litre
(A** 112/0.306 kWh 1
SN-T
165.5/60/63 ¹
1
white/white

creates a high-class lighting ambience within the refrigerator. Its beautifully

The **LED ceiling light**

designed, space-efficient housing is centrally positioned to provide a delightfully even illumination.

1 To achieve the indicated energy consumption level, the wall spacers provided with the appliance must be used. These increase the appliance depth by approximately 3.5 cm. If the wall spacers are not used, the appliance will remain fully functional, but will have a slightly higher energy consumption level.

Electronic control system with KP 2620

- · MagicEye with LCD visual temperature display
- Automatic SuperCool function
- · Control lamps for mains and SuperCool

Mechanic control system with 55 cm width

· CoolPlus function with K(sl) 2814

Fridge compartment

- Automatic defrosting
- · Forced air cooling with fan
- (with 60 cm width models)
- · GlassLine storage shelves 1 sectioned, with slide under half shelf option
- · Comfort GlassLine storage racks with bottle and can holders
- · Smooth, easy-to-clean compartment liner with columns for rearrangement of the glass shelves
- LED lighting
- · Fruit and vegetable bins
- · Bottle shelf · Egg tray

4-star-freezer compartment with K(sl) 2814

· Ice cube tray

Features

- · SwingLine design
- · Slimline door handle with integrated opening mechanism (except K 2814/2330)
- · Ergonomic slimline handle with K 2814/2330
- · Suitable for installation in a row of kitchen units through front ventilation
- · Height-adjustable feet at the front, transport castors and transport handles at the back
- · Reversible doors


Upright fridges







Total net capacity Fridge compartment Freezer compartment Energy efficiency class energy cons. in 365 days/24 h Climate rating Exterior dimensions in cm (h/w/d) Adjustable cooling circuits Door/Side walls





LED interior light provides optimal illumination of the refrigerator compartment.



You can freeze fresh food and store frozen food for long periods in appliances with the 4-star freezer

compartment. Temperatures of -18°C and lower ensure food is stored with all the vital vitamins and minerals preserved.



The elegant and precise MagicEye control with its visual temperature display keeps the temperature at

exactly the level you select. The clear arrangement of the function buttons makes for easy and convenient use. The SuperCool function lowers the refrigerator temperature down to as far as +2°C ideal for rapidly cooling freshly stored food.



K 2814 Comfort





K 2330 Comfort

A	A	A
229 litre	248 litre	213 litre
21 litre		
A ^{**} 178/0.485 kWh ¹	A ⁺ 104/0.283 kWh ¹	(A) 126/0.344 kWh
SN-ST	SN-T	SN-ST
140.2/55/62.9 ¹	125/60/63.1 ¹	117.5/55/62.9
1	1	1
white/white	white/white	white/white

KP 2620 Comfort



Table-height fridges



Table-height appliances with manual controls come with **a removable worktop** so that, if necessary, they can be seamlessly integrated beneath existing worktops.



Premium GlassLine door shelves with stainless steel trim. Curved stainless steel rods secure bottles and jars.



The **slimline door handle** is aesthetically pleasing and ergonomically designed for ease of opening.



Innovative table-height fridges from Liebherr in a new energysaving dimension: In the best A+++ energy efficiency class, the appliances are approximately 48% more energy efficient than the top limit of class A+.



Ergonomically designed, the extra deep transparent **vegetable compartments** are easy-to-clean and provide ample storage for fruit and vegetables.



The distinctive **Premium GlassLine** equipment puts the finishing touches to the overall impression of high quality conveyed by the interior. The shelves are made of safety glass, as are the racks with stainless steel trims in the door interior. The sectioned, slide-under glass shelf lends itself to versatile use as it can be inserted at different heights, as required.

Table-height fridges

Electronic control system with TP 1760

- · MagicEye with LCD digital temperature display
- · Automatic SuperCool function
- · Control lamps for mains, alarm, SuperCool

Mechanic control system

· CoolPlus function with TPesf 1714, TP 1724

Fridge compartment

- Automatic defrosting
- · GlassLine storage shelves
- Premium GlassLine storage racks with bottle and can holders with TP 1760
- · Comfort GlassLine storage racks with bottle and can holders with Comfort-models
- · LED lighting with TP 1760
- · Interior light with Comfort-models
- · Fruit and vegetable bins
- · Egg tray

4-star-freezer compartment with TPesf 1714 and TP 1724

· Ice cube tray

Features

- · HardLine with TPesf models
- · SwingDesign with TP models
- · Stainless steel slimline door handle with TPesf models
- Ergonomic slimline door handle with TP models
- Suitable for under-worktop and plug-in installation thanks to front ventilation (exhaust air expelled via ventilation grille in the worktop) and detachable worktop with Comfort-models
- · Height-adjustable feet
- · Reversible doors









The CoolPlus function

reduces the temperature in

the freezer compartment

for several hours so that

food can be frozen quickly and safely. This function

also ensures that the temperature in the freezer

compartment is kept constant in room temperatures

as low as $+ 10^{\circ}$ C.



Table-height appliances

with manual controls

come with a removable

worktop so that, if

necessary, they can be seamlessly integrated

beneath existing worktops.



You can freeze fresh food

and store frozen food for

long periods in appliances

with the 4-star freezer

compartment. Temperatures of -18°C and lower

ensure food is stored with all the vital vitamins and

minerals preserved.

Table-height fridges

Total net capacity	Fridge compartment
	Freezer compartment
Energy efficiency cla	ass energy cons. in 365 days/24 h
Climate rating	
Exterior dimensions	s in cm (h/w/d)
Adjustable cooling	circuits
Door/Side walls	



154 litre
A **** 64/0.173 kWh ¹
SN-T
85/60.1/62.8 ¹
1
white/white

TP 1724 Comfort

125 litre
18 litre
△A ^{***} 98/0.266 kWh ¹
SN-ST
85/60.1/62.8 ¹
1
white/white

TP 1720 Comfort

white/white

45 litre
A *** 62/0.169 kWh ¹
SN-ST
35/60.1/62.8 ¹

TPesf 1714 Comfort

Stainless steel/silver

125 litre
18 litre
A ⁺⁺ 146/0.399 kWh ¹
SN-ST
85/60.1/61 ¹
1

TPesf 1710 Comfort



145 litre
△A ** 93/0.254 kWh ¹
SN-ST
85/60.1/61 ¹
1
Stainless steel/silver

¹ To achieve the indicated energy consumption level, the wall spacers provided with the appliance must be used. These increase the appliance depth by approximately 3.5 cm. If the wall spacers are not used, the appliance will remain fully functional, but will have a slightly higher energy consumption level.

Table-height fridges

Mechanic control system

· CoolPlus function with T 1404, TP 1414

Fridge compartment

- · Automatic defrosting
- · GlassLine storage shelves
- · Comfort GlassLine door rack with bottle and can holders with TP 1414 and TP 1410
- · Interior light
- · Fruit and vegetable bins
- · Egg tray

4-star-freezer compartment with TP 1414 and T 1404

Features

- SwingDesign
- · Ergonomic slimline handle with TP 1414 and TP 1410
- · Recessed grip with T 1400 and T 1404
- · Suitable for under-worktop and plug-in installation thanks to front ventilation (exhaust air expelled via ventilation grille in the worktop) and detachable worktop
- · Height-adjustable feet
- · Reversible doors



Ergonomically designed, the extra deep transparent vegetable compartment is easy-to-clean and

provide ample storage for fruit and vegetables.



The slimline door handle is aesthetically pleasing and ergonomically designed for ease of

opening.



Models in the Comfort range now feature Comfort GlassLine: high quality glass shelving

for the door interior. Comfort GlassLine comprises a robust satin-finished safety glass shelf, railings and an elegant plastic surround. The can/bottle racks have an adjustable holder for secure storage.











Table-height fridges

Total net capacity Fridge compartment Freezer compartment Energy efficiency class energy cons. in 365 days/24 h Climate rating Exterior dimensions in cm (h/w/d) Adjustable cooling circuits Door/Side walls



A
107 litre
15 litre
⟨ <u>A*</u> 139/0.380 kWh ¹
SN-ST
85/55.4/62.3 ¹
1
white/white

TP 1410 Comfort



36 litre	
A ** 92/0.252 kWh ¹	
N-ST	
35/55.4/62.3 ¹	
vhite/white	

T 1404

107 litre
15 litre
< <u>A</u> 177/0.484 kWh
SN-ST
85/50.1/62
1
white/white

T 1400 A.

136 litre
< 118/0.321 kWh
SN-ST
85/50.1/62
1
white/white

Upright fridges Table-height fridges






























			Sec. 200	-	200 max	Se sent	(M) 100 (M)		2505			020
Type/model numbers	KPesf 4220	KPesf 3620	KP 3120	Ksl 2814	KP 2620	K 2330	TP 1760	TP 1724	TP 1720	TPesf 1714	TPesf 1710	TP 1414
	Comfort	Comfort	Comfort	Comfort	Comfort	Comfort	Premium	Comfort	Comfort	Comfort	Comfort	Comfort

Also available in white as
Albo avallable ili wilite ac
Model classification ¹
Energy efficiency class
Energy consum. in 365 days/24 h
Total net capacity
Fridge compartment
Freezer compartment
Star coding ⁴
Storage time during malfunctions
Freezing capacity in 24 hours
Climate rating ⁵
Noise level
Voltage
Connection rating
Fridge compartment
Defrosting
Interior light
Forced air system
Fruit and vegetable bins
on telescopic rails
Bottle shelf
Automatic SuperCool function
GlassLine Door interior
Freezer compartment
Defrosting
CoolPlus
Dimensions
Height/Width/Depth in cm
g.i.c, maai, sopariii oiii
Type of appliance
table height/upright appliance
under worktop
Features
Slimline door handle
with integr. opening mechanism
Electronic control
SmartSteel
Omar totoo

KP 4220	KP 3620		K 2814		
01	01	01	07	01	01
A ⁺⁺ ²	A ** ²	△A ** ²	(A**) 2	A ⁺⁺ ²	(A)
116/0.316 kWh ²	112/0.306 kWh ²	109/0.296 kWh ²	178/0.485 kWh ²	104/0.283 kWh ²	126/0.344 kWh
383 litre	339 litre	297 litre	250 litre	248 litre	213 litre
383 litre	339 litre	297 litre	229 litre	248 litre	213 litre
			21 litre		

			15 h		
			2 kg		
SN-T	SN-T	SN-T	SN-ST	SN-T	SN-ST
37 dB(A)	38 dB(A)	39 dB(A)	40 dB(A)	40 dB(A)	40 dB(A)
220-240V~	220-240V~	220-240V~	220-240V~	220-240V~	220-240V~
1.2 A	0.8 A	0.8 A	0.8 A	0.8 A	0.8 A
Automatic	Automatic	Automatic	Automatic	Automatic	Automatic
LED ceiling light	LED ceiling light	LED	LED	LED	LED
•	•	•		•	
2	1	2	2	2	2
•	•				
Bottle shelf	Bottle shelf	Bottle shelf	Bottle shelf	Bottle shelf	Bottle shelf
•	•	•		•	
Comfort	Comfort	Comfort	Comfort	Comfort	Comfort
			Manual		
			•		
185.2/60/63 ²	165.5/60/63 ²	144.7/60/63.1 ²	140.2/55/62.9 ²	125/60/63.1 ²	117.5/55/62.9
-/•	-/•	-/•	-/•	-/•	-/•
•	•	•	•	•	•
•	•	•	•	•	
•	•	•		•	
•	•				
SwingLine	SwingLine	SwingLine	SwingLine	SwingLine	SwingLine
01	01	01	01	01	01

TP 1760 Premium	TP 1724 Comfort	TP 1720 Comfort	TPesf 1714 Comfort	TPesf 1710 Comfort	TP 1414 Comfort	TP 1410 Comfort	T 1404	T 1400
		00011	001111011	000.1	001111011	001111011		
01	07	01	07	01	07	01	07	01
⟨A *** ²	(A*** 2	A *** 2	(A ⁺⁺) ²	△A ** ²	(A ⁺⁺) ²	(A ⁺⁺) ²	(A [*])	(A ⁺)
64/0.173 kWh ²	98/0.266 kWh ²	62/0.169 kWh ²	146/0.399 kWh ²	93/0.254 kWh ²	139/0.380 kWh ²	92/0.252 kWh ²	177/0.484 kWh	118/0.321 kWh
154 litre	143 litre	145 litre	143 litre	145 litre	122 litre	136 litre	122 litre	136 litre
154 litre	125 litre	145 litre	125 litre	145 litre	107 litre	136 litre	107 litre	136 litre
	18 litre		18 litre		15 litre		15 litre	
	* * * *		* * * *		* * * *		* * * *	
	10 h		10 h		10 h		10 h	
	2 kg		2 kg		2 kg		2 kg	
SN-T	SN-ST	SN-ST	SN-ST	SN-ST	SN-ST	SN-ST	SN-ST	SN-ST
40 dB(A)	38 dB(A)	38 dB(A)	41 dB(A)	39 dB(A)	41 dB(A)	39 dB(A)	41 dB(A)	38 dB(A)
220-240V~	220-240V~	220-240V~	220-240V~	220-240V~	220-240V~	220-240V~	220-240V~	220-240V~
0.8 A	0.8 A	0.8 A	0.8 A	0.8 A	0.8 A	0.8 A	0.8 A	0.8 A
Automatic	Automatic	Automatic	Automatic	Automatic	Automatic	Automatic	Automatic	Automatic
LED	light bulb	light bulb	light bulb	light bulb	light bulb	light bulb	light bulb	light bulb
2	2	2	2	2	1	1	1	1
• Premium	Comfort	Comfort	Comfort	Comfort	Comfort	Comfort	Plastic	Plastic
Premium	COIIIIOI L	Connort	COIIIIOIT	Connort	COIIIOIL	Comfort	Plastic	Plastic
	Manual		Manual		Manual		Manual	
	Manual		•		•		Nanuai	
	•							
85/60.1/62.8 ²	85/60.1/62.8 ²	85/60.1/62.8 ²	85/60.1/61 ²	85/60.1/61 ²	85/55.4/62.3 ²	85/55.4/62.3 ²	85/50.1/62	85/50.1/62
00700.1702.0	00700.1702.0	007 00.17 02.0	00700.1701	00700.1701	00700.1702.0	00700.1702.0	00700.1702	007 00.17 02
• / –	• / –	• / –	• / -	• / –	• / –	• / –	• / –	• / –
	•	•	•	•	•	•	•	•
•	•	•	•	•	•	•		
•								
SwingDesign	SwingDesign	SwingDesign	HardLine	HardLine	SwingDesign	SwingDesign	SwingDesign	SwingDesign
			16, 17	16, 17				

Accessories (see pages 96-99)

07: Fridge-freezers (4-star freezer compartment)

5 Climate Ratings: SN +10 °C to +32 °C ST +16 °C to +38 °C N +16 °C to +32 °C T +16 °C to +43 °C


3 Commission Delegated Regulation (EU) No 1060/2010
4 **** freezer compartment with -18 °C or colder

¹ Model classification 01: Fridges

² To achieve the indicated energy consumption level, the wall spacers provided with the appliance must be used. These increase the appliance depth by approximately 3.5 cm. If the wall spacers are not used, the appliance will remain fully functional, but will have a slightly higher energy consumption level.



Side-by-Side fridge-freezers: Large capacity food storage centres



The SBSes 7165 Side-by-Side fridge-freezer with **six different climate zones boasts** an array of innovative solutions. The multi-temperature wine cabinet has two zones for storing wine at the exact temperature required, ranging from +5 °C and +20 °C.



The **BioFresh-Plus technology** provides greater flexibility and control for ideal food storage conditions. With its independent electronic control system the temperature in the top compartment can be adjusted from -2 °C (fish), to +6 °C (exotic fruits).



The **NoFrost** system from Liebherr provides rapid, fan-assisted, frost-free freezing for the safe, long-term storage of food. The NoFrost technology creates a much larger storage capacity and keeps the freezer constantly frost-free to make defrosting a thing of the past.



The **IceMaker** provides you with a constant supply of ice cubes for every occasion. Whether you fancy a cold drink or you're having a big party, the IceMaker automatically keeps your supplies topped up.



The **SoftSystem** ensures that the door closes gently even when fully loaded. The door automatically closes from an opening angle of approximately 45 °.



The **BioFresh** drawers extend on smooth running **telescopic rails**. The drawers are integrated almost flush into the fridge compartment and can be pulled out and removed with a door opening angle of 90°.

Black il: Side-by-Side fridge-freezer SBSbs 7263 Premium DESIGN AWARE 2015 interior Total net capacity Fridge compartment 358 litre Including BioFresh compartment 116 litre Freezer compartment 252 litre Energy efficiency class energy cons. in 365 days/24 h (A**/A** 344/0.941 kWh Winner Climate rating SN-T Exterior dimensions in cm (h/w/d) 185.2/121/63 ¹ Adjustable cooling circuits Door/Side walls BlackSteel with SmartSteel/BlackSteel with SmartSteel

An optical highlight in BlackSteel: SBSbs 7263



In the **BioFresh compartments** food retains its healthy vitamins, aroma and appetising appearance significantly longer than in a conventional fridge. Through its advanced technology the temperature is accurately kept at just above 0°C. Each drawer can be used individually and provides ideal humidity — HydroSafes with high humidity or DrySafes with low humidity — for a versatile storage solution.



The **NoFrost** system from Liebherr provides rapid, fan-assisted, frost-free freezing for the safe, long-term storage of food. The NoFrost technology creates a much larger storage capacity and keeps the freezer constantly frost-free to make defrosting a thing of the past.



The **IceMaker** provides you with perfect ice cubes for every occasion. Whether for a cool drink or a big party – there will always be enough ice cubes. The IceMaker, which you can switch off at any time, automatically keeps your supplies topped up.



The distinctive **Premium GlassLine** equipment puts the finishing touches to the overall impression of high quality conveyed by the interior. The shelves are made of safety glass, as are the racks with stainless steel trims in the door interior. The sectioned, slide-under glass shelf lends itself to versatile use as it can be inserted at different heights, as required.



Attractively designed, the robust removable transparent drawers with an easy-to-clean interior provide ample storage and the best possible storage solution for frozen food. Freezer drawers and glass shelves can be removed. VarioSpace — the practical storage solution for larger produce.



BlackSteel is optically a highly attractive and unusual black stainless steel finish which catches every eye. Paired with the high quality SmartSteel finish, this new material lends the Side-by-Side fridge-freezer a hi-tech appeal whilst retaining a timeless elegance. The transverse polished finish creates an exclusive, visually appealing look, making the BlackSteel models a true highlight of every kitchen. The practical aluminium door handle, with integrated opening mechanism, allows the door of the appliance to be opened conveniently with a minimum of effort.

¹ To achieve the indicated energy consumption level, the wall spacers provided with the appliance must be used. These increase the appliance depth by approximately 3.5 cm. If the wall spacers are not used, the appliance will remain fully functional, but will have a slightly higher energy consumption level.



The innovative food storage centre CBNes 6256



The CBNes 6256 **NoFrost** food centre from Liebherr is a highly energy efficient A++ rated appliance. The two pull-out freezer drawers are mounted on high-quality telescopic rails and can be effortlessly extended to provide a perfect view of ideal storage conditions.



The elegant MagicEye control system with the innovative, user-friendly Touch-electronic feature ensures that the temperature in the refrigerator compartment and freezer compartment is kept to exactly the degree chosen. All the functions can be simply and conveniently operated at the touch of a finger.



The automatic **IceMaker** from Liebherr provides perfect ice cubes for every occasion. Whether you fancy a quick drink or you're having a big party, the extra-large drawer holds an ample supply of ice cubes. An integrated water filter ensures perfect water quality at all times. The electronic display indicates when the water filter needs replacing.



The PremiumPlus interior features **LED light columns** integrated on either side of the compartment liner, ensuring that the interior is evenly bathed in light to create a unique and dramatic effect within the appliance. At the same time the light columns provide freedom for rearranging the glass shelves to suit your storage needs. The integrated LED ceiling light guarantees a perfect illumination of the interior.



The elegant, high quality **GlassLine interior** is adaptable to suit individual requirements. The extra-strong, satin-finish shelves and door racks with solid aluminium trims are height adjustable. The door interior accommodates tall bottles and wide containers.



Both **BioFresh-Safes** are mounted on **telescopic rails** which extend effortlessly providing a full view of produce, which is easily accessible. The lateral LED light spots ensure perfect illumination of the drawers. The versatile glass/bottle shelf can be used depending on your personal preference. The glass on top gives you shelf space, moving the glass underneath gives you bottle space.

This appliance must be bracketed to the wall/floor

















Ту	pe/model numbers
M	odel classification ¹
	ergy efficiency class
	ergy consum. in 365 days/24 h 3
	tal net capacity
-	Fridge compartment
	Including BioFresh compartment
	Including Wine storage compartment
	Freezer compartment
St	ar coding 4
St	orage time during malfunctions
Fr	eezing capacity in 24 hours
	mperature zones
CI	imate rating ⁵
No	pise level
Vo	ltage
Co	onnection rating
Fr	idge compartment
De	efrosting
Int	terior light
Bi	oFresh-Safes
	oFresh-Plus, adjustable
Bi	oFresh light
	ottle shelf
	assLine Door interior
Fr	uit and vegetable bins
	on telescopic rails
	rioBoxes
	eezer compartment
	Frost/SmartFrost
	efrosting
	terior light
	old storage accumulators
	eMaker ⁶
	Ice cube capacity in 24 hours
	Ice cube stock
Di	mensions
Не	eight/Width/Depth in cm
Fe	eatures
	terface
Sc	oftSystem/SmartSteel

	BNes 6256 emiumPlus
10	
	\ <u>\</u> **
	2/0.881 kWh
	11 litre
	7 litre
	B litre
UC	, 11110
11	4 litre

51	h
	kg
3	
SN	I-T
43	B dB(A)
22	20-240V~
1.	5 A
Αι	itomatic
LE	D light columns and LED ceiling light
2	
LE	D
fo	variable use
Pr	emium
N 1	For all
	Frost
	tomatic
LE	U
five	. water connection 3/4"
	3 kg
	3 kg 7 kg
۷.	n ng
20	03.9/91/61.5
_(0.0701701.0
Но	meDialog-ready
	/ –

	3D3C3 / 103
	PremiumPlus
	⟨ A⁺/A⁺
	432/1.183 kWl
	593 litre
	476 litre
	110 litre
	126 litre (Max. 4
	117 litre

	25 h
	16 kg
	6
	SN-ST
	42 dB(A)
	220-240V~
	2.6 A
	Automatic
glight	LED-light colum
	3
	•
	LED
	for variable use
	Premium
	•
	NoFrost
	Automatic
	2
	fix. water conne
	0.8 kg
	1.5 kg
	185.2/121/63
	HomeDialog-rea
	•/•

SwingLine

03, 05, 06, 09, 16, 17, 19

ZA	(A**/A**) 2
2/1.183 kWh	385/1.053 kWh ²
3 litre	663 litre
6 litre	546 litre
) litre	155 litre
6 litre (Max. 41 Bordeaux bottles 0.75 Ltr.)	
7 litre	117 litre
* * *	* * * *
h	25 h
kg	16 kg
	3
-ST	SN-T
dB(A)	40 dB(A)
0-240V~	220-240V~
S A	2.6 A
tomatic	Automatic
D-light columns	LED
ů .	2
D	LED
variable use	Bottle shelf
emium	Premium
	2
	•
	•
Frost	NoFrost
tomatic	Automatic
	2
water connection 3/4"	fix. water connection 3/4"
3 kg	0.8 kg
kg	1.5 kg
5.2/121/63	185.2/121/63 ²
meDialog-ready	HomeDialog-ready
•	-/•

Premium

SBSbs 7263	SBSes 7263	SBSes 7252	SBSesf 7212
Premium	Premium	Premium	Comfort
(A⁺*/A⁺*) ²	(A*/A** ²	(A**/A**) 2	(<u>A'/A'</u>)
344/0.941 kWh ²	441 / 1.207 kWh ²	361/0.988 kWh ²	460/1.258 kWh
610 litre	610 litre	648 litre	640 litre
358 litre	358 litre	391 litre	383 litre
116 litre	116 litre		
252 litre	252 litre	257 litre	257 litre
****	* * * *	****	****
24 h	24 h	43 h	24 h
18 kg	18 kg	20 kg	20 kg
3	3	2	2
SN-T	SN-T	SN-T	SN-T
42 dB(A)	42 dB(A)	42 dB(A)	42 dB(A)
220-240V~	220-240V~	220-240V~	220-240V~
2.5 A	2.5 A	2.5 A	2.5 A
Automatic	Automatic	Automatic	Automatic
LED	LED	LED	LED ceiling light
3	3		
for variable use	for variable use	Bottle shelf	
Premium	Premium	Premium	Comfort
		2	2
		•	•
•	•	•	
NoFrost	NoFrost	NoFrost	NoFrost
Automatic	Automatic	Automatic	Automatic
LED	LED	LED	
2	2	2	
fix. water connection 3/4"	fix. water connection 3/4"		
0.8 kg	0.8 kg		
1.5 kg	1.5 kg		
185.2/121/63 ²	185.2/121/63 ²	185.2/121/63 ²	185.2/121/63
HomeDialog-ready	HomeDialog-ready	HomeDialog-ready	
-/•	-/•	-/•	-/•
SwingLine	SwingLine	SwingLine	SwingLine

Accessories (see pages 96-99)

HardLine

02, 05, 16, 17, 19

Design

SwingLine

01, 03, 05, 06, 16, 17, 19

01, 03, 04, 05, 06, 19

01, 03, 05, 06, 16, 17, 19

01, 04, 05, 06, 16, 17, 19

01, 04, 05, 06

¹ Model classification 10: BioFresh fridge-freezer

² To achieve the indicated energy consumption level, the wall spacers provided with the appliance must be used. These increase the appliance depth by approximately 3.5 cm. If the wall spacers are not used, the appliance will remain fully functional, but will have a slightly higher energy consumption level.

^{4 ****} freezer compartment with -18 °C or colder

N +16 °C to +32 °C T +16 °C to +43 °C

³ Commission Delegated Regulation (EU) No 1060/2010 5 Climate Ratings: SN +10 °C to +32 °C ST +16 °C to +38 °C 6 IceMaker – automatic ice-cube maker (can be switched off) with fixed water connection 3/4" and solenoid valve (needs to be plumped in)




Upright freezers



The **NoFrost system** from Liebherr provides rapid, fan-assisted, frost-free freezing for the safe, long-term storage of food. The NoFrost technology creates a much larger storage capacity and keeps the freezer constantly frost-free to make defrosting a thing of the past.



The elegant, precise MagicEye control with the innovative Touch control concept ensures that the selected temperatures are maintained to the exact degree. All the functions can be simply and conveniently operated at the touch of a finger on the control panel.



The GNP upright freezers have an **LED light strip** integrated in the electronic panel. This ensures optimum illumination of the pull-out drawers with a transparent front – for an even better view of the stored food.



Attractively designed, the robust **removable transparent drawers** with an easy-to-clean interior provide ample storage and the best possible storage solution for frozen food. Freezer drawers and glass shelves can be removed.



The **HomeDialog system** allows you to control a NoFrost premium freezer from the LCD display pane in your fridge-freezer. Interconnection is possible with the Power-Line Module, available as a chargable optional extra (HomeDialogready). The only requirement is that both appliances are connected by the same electrical ring main.



Freezer drawers and glass shelves can be removed. **VarioSpace** – the practical storage solution for larger produce.



To find out more about NoFrost. nofrost.liebherr.com

Electronic control system with Premium-models

- · MagicEye Touch-electronic control with digital temperature display
- · Automatic SuperFrost function, quantity-controlled
- · Visual and audible warning signal in case of malfunction
- · Audible door alarm
- · HomeDialog system
- · Control lamps for mains, alarm, SuperFrost, FrostControl and child lock

Electronic control system with Comfort-models

- · MagicEye control with LED temperature display
- · Automatic SuperFrost function, time-controlled
- · Visual and audible warning signal in case of malfunction
- · Audible door alarm
- · Control lamps for mains, alarm and SuperFrost

Freezer compartment

- · NoFrost: Automatic defrosting
- · Forced air cooling
- · FrostSafe system with completely enclosed, transparent drawers, mounted on telescopic rails with Premium-models
- · LED lighting with Premium-models
- · Interior light with Comfort-models
- · VarioSpace: removable drawers and intervening glass shelves

Features

- · SwingLine design
- · Slimline door handle with integrated opening mechanism
- · Suitable for installation in a row of kitchen units through front ventilation
- · Height-adjustable feet at the front, transport castors and transport handles at the back
- · Reversible doors

Door/Side walls



The **NoFrost system** from Liebherr provides rapid, fan-assisted, frost-free freezing for the safe,

long-term storage of food. The NoFrost technology creates a much larger storage capacity and keeps the freezer constantly frost-free to make defrosting a thing of the past.



FrostSafe. The removable. extra-deep drawers with transparent front are closed all the way round.

They provide a perfect view of the contents and the best storage conditions for the frozen food.



With the automatic SuperFrost function. temperatures down to as low as -32 °C are reached

in no time. Food can be frozen quickly to preserve the vitamins, taste and appearance. After the freezing operation is over, the appliance switches back automatically to the normal mode.











NoFrost freezers

Total net capacity Freezer compartment Energy efficiency class energy cons. in 365 days/24 h Climate rating Exterior dimensions in cm (h/w/d) Adjustable cooling circuits



345 litre

SN-T

A*** 195/0.534 kWh 1

194.7/69.7/75 1

white/white



299 litre

SN-T

(A*** 179/0.488 kWh 1

175.1/69.7/75 1

white/white







253 litre A*** 162/0.442 kWh 1 SN-T 155.5/69.7/75 1 white/white



345 litre (A** 293/0.802 kWh 1 SN-T 194.7/69.7/75 1 white/white

GN 3613 Comfort

299 litre A⁺⁺ 268/0.733 kWh ¹ SN-T 175.1/69.7/75 1 white/white

¹ To achieve the indicated energy consumption level, the wall spacers provided with the appliance must be used. These increase the appliance depth by approximately 3.5 cm. If the wall spacers are not used, the appliance will remain fully functional, but will have a slightly higher energy consumption level.

Electronic control system with GNP 1066

- · MagicEye control with LCD and digital temperature display
- · Automatic SuperFrost function,
- quantity-controlled
- · Visual and audible warning signal in case of malfunction
- · Audible door alarm
- · Control lamps for mains, alarm and SuperFrost

Electronic control system with Comfort-models

- · MagicEye control with LCD and visual temperature display
- · Automatic SuperFrost function, time-controlled
- · Visual and audible warning signal in case of malfunction
- · Audible door alarm
- · Control lamps for mains, alarm and SuperFrost

Freezer compartment

- · NoFrost: Automatic defrosting
- · Forced air cooling
- · FrostSafe system with completely enclosed, transparent drawers
- · VarioSpace: removable drawers and intervening glass shelves
- · Herb and berry tray (except GNP 1066)

Features

- · SwingLine design (except GNP 1066)
- · SwingDesign with GNP 1066
- · Slimline door handle with integrated opening mechanism (except GNP 1066)
- · Ergonomic slimline handle with GNP 1066
- · Suitable for installation in a row of kitchen units through front ventilation
- · Height-adjustable feet at the front, transport castors and transport handles at the back
- · Reversible doors

NoFrost freezers

Door/Side walls







The elegant and precise

MagicEye control with

its visual temperature

display lets you keep the

SuperFrost function guickly reduces the temperature a thing of the past.

temperature at exactly the level you select. The

clear arrangement of the function buttons makes

for easy and convenient use. The automatic

to freeze your food while preserving the vitamins.



The **NoFrost system** from

Liebherr provides rapid,

fan-assisted, frost-free

freezing for the safe, long-

term storage of food. The NoFrost technology

creates a much larger storage capacity and keeps

the freezer constantly frost-free to make defrosting



GNP 1066 Premium

A** 150/0,409 kWh

85.1/60.2/62.8 1

white/white

91 litre

SN-ST

Total net capacity Freezer compartment Energy efficiency class energy cons. in 365 days/24 h Climate rating Exterior dimensions in cm (h/w/d) Adjustable cooling circuits





257 litre
A ^{**} 245/0.670 kWh ¹
SN-T
184.1/60/63 ¹
1
white/white

GNP 2713 Comfort



221 litre
△A ** 225/0.616 kWh ¹
SN-T
164.4/60/63 ¹
1
white/white

GNP 2313 Comfort



185 litre
A ⁺⁺ 206/0.563 kWh ¹
SN-T
144.7/60/63 ¹
1
white/white

GNP 1913 Comfort



149 litre
A ⁺⁺ 186/0.508 kWh ¹
SN-T
125/60/63 ¹
1
white/white

extra-deep drawers with transparent front are closed all the way round. They provide a perfect view of the contents and

FrostSafe. The removable.

the best storage conditions for the frozen food.

1 To achieve the indicated energy consumption level, the wall spacers provided with the appliance must be used. These increase the appliance depth by approximately 3.5 cm. If the wall spacers are not used, the appliance will remain fully functional, but will have a slightly higher energy consumption level.

SmartFrost freezers

Electronic control system

- · MagicEye control with LCD and visual temperature display
- · Automatic SuperFrost function, time-controlled
- · Visual and audible warning signal in case of malfunction
- · Audible door alarm with G 3513
- · Control lamp for mains, alarm, SuperFrost and child lock

Freezer compartment

- · SmartFrost: Easy defrosting with smooth and easy-to-clean interior
- · FrostSafe system with completely enclosed, transparent drawers
- · VarioSpace: removable drawers and intervening glass shelves
- · Interior light with G 3513
- · Herb and berry tray with G 3513

Features

- · SwingLine design
- · Slimline door handle with integrated opening mechanism
- · Suitable for installation in a row of kitchen units through front ventilation
- · Height-adjustable feet at the front, transport castors and transport handles at the back
- · Reversible doors







The elegant and precise MagicEye control with its visual temperature display lets you keep the

temperature at exactly the level you select. The for easy and convenient use. The automatic SuperFrost function quickly reduces the temperature to freeze your food while preserving the vitamins.



With the SmartFrost technology, ice build-up is greatly reduced. This makes defrosting rarely

necessary. The interior walls of the freezer



Freezer drawers and glass shelves can be removed. **VarioSpace** – the practical storage solution for larger

produce.

clear arrangement of the function buttons makes compartment are very smooth and easy-to-clean. Freezer drawers and glass shelves made of safety glass can be removed easily.







SmartFrost freezers

Total net capacity Freezer compartment Energy efficiency class energy cons. in 365 days/24 h Climate rating Exterior dimensions in cm (h/w/d)

Adjustable cooling circuits Door/Side walls

G 3513 Comfort



350 litre
△A* 264/0.722 kWh ¹
SN-T
175.1/69.7/75 ¹
1
white/white

GP 2733 Comfort



224 litre	
A ⁺⁺ 206/0.562 kWh ¹	
SN-T	
164.4/60/63.2 ¹	
1	
white/white	

GP 2433 Comfort



190 litre
△A ** 191/0.522 kWh ¹
SN-T
144.7/60/63.2 ¹
1
white/white

GP 2033 Comfort



156 litre
(A** 175/0.479 kWh 1
SN-T
125/60/63.2 ¹
1
white/white

Table-height freezers with SmartFrost

Electronic control system

- MagicEye with LCD digital temperature display with Premium-models
- MagicEye control with LCD and visual temperature display with GP 1213 and GX 823
- · Automatic SuperFrost function (Premium: quantity-controlled; Comfort: time-controlled)
- · Visual temperature alarm in case of malfunction
- Audible temperature alarm in case of malfunction with Premium-models
- · Control lamps for mains, alarm and SuperFrost

Freezer compartment

- · SmartFrost: Easy defrosting with smooth and easy-to-clean interior
- · FrostSafe system with completely enclosed, transparent drawers
- · VarioSpace: removable drawers and intervening glass shelves

Features

- · SwingDesign (except GPesf 1476)
- · HardLine with GPesf 1476
- · Ergonomic slimline handle
- · Suitable for installation in a row of kitchen units through front ventilation
- · Height-adjustable feet at the front
- · Reversible doors



The elegant and precise MagicEye control with its digital temperature display lets you keep the

temperature at exactly the level you select. The clear arrangement of the function buttons makes for easy and convenient use. The automatic **SuperFrost function** quickly reduces the temperature to freeze your food while preserving the vitamins.



With the SmartFrost technology, ice build-up is greatly reduced. This makes defrosting rarely

necessary. The interior walls of the freezer compartment are very smooth and easy-to-clean. Freezer drawers and glass shelves made of safety glass can be removed easily. The whole interior can be used as **VarioSpace** for large produce.



Innovative freezers from Liebherr in a new energysaving dimension: In the best A+++ energy efficiency

class, the appliances are approximately 48% more energy efficient than the top limit of class A+.













Table-height freezers with SmartFrost

Total net capacity Freezer compartment
Energy efficiency class energy cons. in 365 days/24 h
Climate rating
Exterior dimensions in cm (h/w/d)
Adjustable cooling circuits
Door/Side walls



103 litre

(A***] 100/0.273 kWh ¹

SN-T

85.1/60.2/62.8 ¹

1

white/white

GPesf 1476 Premium

103 litre

(AT) 151/0.413 kWh ¹
SN-T

85.1/60.2/61 ¹
1
Stainless steel/silver

GP 1476 in white/white, depth: 62.8 cm

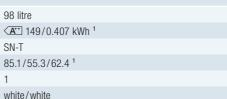
GP 1376 Premium



103 litre
(A** 151/0.413 kWh 1
SN-T
85.1/55.3/62.4 ¹
1
white/white

GP 1213 Comfort







68 litre
<a>▲ 172/0.470 kWh
SN-T
63.1/55.3/62.4
1
white/white

¹ To achieve the indicated energy consumption level, the wall spacers provided with the appliance must be used. These increase the appliance depth by approximately 3.5 cm. If the wall spacers are not used, the appliance will remain fully functional, but will have a slightly higher energy consumption level.

Also available as





















GNP 1066

Type/model numbers						
Model classification ¹						
Energy efficiency class						
Energy consum. in 365 days/24 h ³ Total net capacity Star coding ⁴						
					Storage time during malfunct	ions
					Freezing capacity in 24 hours Climate rating ⁵	
Noise level						
Voltage						
Connection rating						
Freezer compartment						
NoFrost/SmartFrost						
Defrosting						
SuperFrost						
Interior light						
VarioSpace						
Cold storage accumulators						
Number of drawers						
on telescopic rails						
Herb and berry tray						
Dimensions						
Height/Width/Depth in cm						
Type of appliance						
table height/upright appliance	e					
under worktop						
Features						
Interface						
SmartGrid-ready						
Slimline door handle with integr. opening mechanis Design						

GNP 4166 Premium	GNP 3666 Premium	GNP 3113 Comfort	GN 4113 Comfort	GN 3613 Comfort	
08	08	08	08	08	
△A *** ²	△A *** ²	△ 2	△ A ⁺⁺ ²	△ ** ²	
195/0.534 kWh ²	179/0.488 kWh ²	162/0.442 kWh ²	293/0.802 kWh ²	268/0.733 kWh ²	
345 litre	299 litre	253 litre	345 litre	299 litre	
* * * *	* * * *	* * * *	****	****	
34 h	34 h	34 h	34 h	34 h	
26 kg	24 kg	22 kg	26 kg	24 kg	
SN-T	SN-T	SN-T	SN-T	SN-T	
39 dB(A)	38 dB(A)	38 dB(A)	40 dB(A)	40 dB(A)	
220-240V~	220-240V~	220-240V~	220-240V~	220-240V~	
1.3 A	1.3 A	1.3 A	1.3 A	1.3 A	
NoFrost	NoFrost	NoFrost	NoFrost	NoFrost	
Automatic	Automatic	Automatic	Automatic	Automatic	
quantity-controlled	quantity-controlled	time-controlled	time-controlled	time-controlled	
LED	LED	LED	light bulb	light bulb	
•	•	•	•	•	
2	2				
8	7	6	8	7	
6	5				
194.7/69.7/75 ²	175.1/69.7/75 ²	155.5/69.7/75 ²	194.7/69.7/75 ²	175.1/69.7/75 ²	
,,		100.0700.1710	10 111 7 0011 7 1 0		
-/•	-/•	-/•	-/•	-/•	
, -	, -	, -	, -	, -	
HomeDialog	HomeDialog				
Tiomedialog	•				
•	•				
•	•	•	•	•	
SwingLine	SwingLine	SwingLine	SwingLine	SwingLine	
SwingLine	SwirigLille	SwirigLine	SwillyLille	SwillyLille	
04.05.10	04.05.40	04.05	04.05	04.05	
04, 05, 19	04, 05, 19	04, 05	04, 05	04, 05	

GNP 3013	GNP 2713	GNP 2313	GNP 1913
Comfort	Comfort	Comfort	Comfort
08	08	08	08
A ⁺⁺ ²	△A ** ²	△A ** ²	△ A ^{**} ²
245/0.670 kWh ²	225/0.616 kWh ²	206/0.563 kWh ²	186/0.508 kWh ²
257 litre	221 litre	185 litre	149 litre
* * * *	****	****	****
24 h	24 h	24 h	24 h
20 kg	18 kg	16 kg	15 kg
SN-T	SN-T	SN-T	SN-T
42 dB(A)	42 dB(A)	42 dB(A)	42 dB(A)
220-240V~	220-240V~	220-240V~	220-240V~
1.3 A	1.3 A	1.3 A	1.3 A
NoFrost	NoFrost	NoFrost	NoFrost
Automatic	Automatic	Automatic	Automatic
time-controlled	time-controlled	time-controlled	time-controlled
•	•	•	•
7 + 1	6 + 1	5 + 1	4 + 1
•	•	•	•
		=	
184.1/60/63 ²	164.4/60/63 ²	144.7/60/63 ²	125/60/63 ²
-/•	-/•	-/•	-/•
•	•	•	•
•	•	•	•
SwingLine	SwingLine	SwingLine	SwingLine
04, 05, 06	04, 05, 06	04, 05, 06	04, 05, 06

ONP 1000
Premium
08
△A ⁺⁺ ²
150/0.409 kWh ²
91 litre

22 h
14 kg
SN-ST
41 dB(A)
220-240V~
0.9 A
NoFrost
Automatic
quantity-controlled
•
2
3
85.1/60.2/62.8 ²
• / –
•
•
SwingDesign
go oo.g
05, 06
00, 00

Accessories (see pages 96-99)

5 Climate Ratings: SN +10 °C to +32 °C ST +16 °C to +38 °C

N +16 °C to +32 °C **T** +16 °C to +43 °C

¹ Model classification 08: Freezers

² To achieve the indicated energy consumption level, the wall spacers provided with the appliance must be used. These increase the appliance depth by approximately 3.5 cm. If the wall spacers are not used, the appliance will remain fully functional, but will have a slightly higher energy consumption level.

³ Commission Delegated Regulation (EU) No 1060/2010

^{4 ****} freezer compartment with -18 °C or colder

























Type/model numbers	G 3513	GP 2733	GP 2433	GP 2033
	Comfort	Comfort	Comfort	Comfort
Model classification ¹	08	08	08	08
Energy efficiency class	△ 2	(A ⁺⁺ ²	△A ** ²	(A ⁺⁺ ²
Energy consum. in 365 days/24 h ³	264/0.722 kWh ²	206/0.562 kWh ²	191/0.522 kWh ²	175/0.479 kWh ²
Total net capacity	350 litre	224 litre	190 litre	156 litre
Star coding ⁴	****	* * * *	****	****
Storage time during malfunctions	34 h	28 h	26 h	24 h
Freezing capacity in 24 hours	25 kg	22 kg	22 kg	19 kg
Climate rating ⁵	SN-T	SN-T	SN-T	SN-T
Noise level	40 dB(A)	40 dB(A)	41 dB(A)	41 dB(A)
Voltage	220-240V~	220-240V~	220-240V~	220-240V~
Connection rating	1.3 A	1.3 A	1.3 A	1.3 A
Freezer compartment				
NoFrost/SmartFrost	SmartFrost	SmartFrost	SmartFrost	SmartFrost
Defrosting	Manual	Manual	Manual	Manual
SuperFrost	time-controlled	time-controlled	time-controlled	time-controlled
Interior light	light bulb			
VarioSpace	•	•	•	•
Cold storage accumulators				
Number of drawers	7 + 1	7	6	5
Herb and berry tray	•			
Dimensions				
Height/Width/Depth in cm	175.1/69.7/75 ²	164.4/60/63.2 ²	144.7/60/63.2 ²	125/60/63.2 ²
Type of appliance				
box/table height/upright appliance	-/-/•	-/-/•	-/-/•	-/-/•
under worktop				
Features				
Slimline door handle	•	•	•	•
with integr. opening mechanism	•	•	•	•
Design	SwingLine	SwingLine	SwingLine	SwingLine
A	0.5	05.00	05.00	05.00
Accessories (see pages 96–99)	05	05, 06	05, 06	05, 06

GP 1486	GPesf 1476	GP 1476	GP 1376	GP 1213	GX 823
Premium	Premium	Premium	Premium	Comfort	Comfort
08	08	08	08	08	08
(A***) 2	(A**) 2	(A**) 2	(A ⁺⁺) ²	(A ⁺⁺) ²	<u>A</u> ⁺
100/0.273 kWh ²	151/0.413 kWh ²	151 / 0.413 kWh ²	151 / 0.413 kWh ²	149/0.407 kWh ²	172/0.470 kWh
103 litre	103 litre	103 litre	103 litre	98 litre	68 litre
****	****	****	****	****	****
23 h	24 h	24 h	23 h	26 h	18 h
11 kg	11 kg	11 kg	11 kg	11 kg	8 kg
SN-T	SN-T	SN-T	SN-T	SN-T	SN-T
38 dB(A)	40 dB(A)	40 dB(A)	40 dB(A)	40 dB(A)	43 dB(A)
220-240V~	220-240V~	220-240V~	220-240V~	220-240V~	220-240V~
0.9 A	0.9 A	0.9 A	0.9 A	0.9 A	0.9 A
0.071	0.071	0.071	0.071	0.071	0.071
SmartFrost	SmartFrost	SmartFrost	SmartFrost	SmartFrost	SmartFrost
Manual	Manual	Manual	Manual	Manual	Manual
quantity-controlled	quantity-controlled	quantity-controlled	quantity-controlled	time-controlled	time-controlled
quantity contaction	quantity community	quantity community	quantity controlled		
•	•	•	•	•	•
2	2	2	2		
4	4	4	4	3	2
85.1/60.2/62.8 ²	85.1/60.2/61 ²	85.1/60.2/62.8 ²	85.1/55.3/62.4 ²	85.1/55.3/62.4 ²	63.1/55.3/62.4
-/•/-	-/•/-	-/•/-	-/•/-	-/•/-	• / - / -
•	•	•	•	•	
•	•	•	•	•	•
SwingDesign	HardLine	SwingDesign	SwingDesign	SwingDesign	SwingDesign
05	05, 16, 17	05	05	05	05

5 Climate Ratings: SN +10 °C to +32 °C ST +16 °C to +38 °C

N +16 °C to +32 °C **T** +16 °C to +43 °C

¹ Model classification 08: Freezers

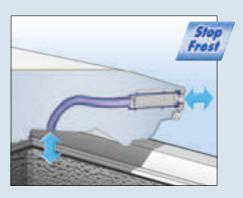
² To achieve the indicated energy consumption level, the wall spacers provided with the appliance must be used. These increase the appliance depth by approximately 3.5 cm. If the wall spacers are not used, the appliance will remain fully functional, but will have a slightly higher energy consumption level.

³ Commission Delegated Regulation (EU) No 1060/2010

^{4 ****} freezer compartment with -18 °C or colder



Chest freezers



Frosting over of the freezer and frozen food is reduced, which limits the number of times you need to defrost the freezer. **StopFrost** prevents a vacuum from building up, ensuring the lid opens easily.



Innovative chest freezers from Liebherr in a new energysaving dimension: In the best A+++ energy efficiency class, the appliances are approximately 48% more energy efficient than the top limit of class A+.



Jointless foam insulation. The heatexchange condenser is embedded in foam along the exterior wall, minimising vibration and promoting quieter operation. No condensation forms on the outside and the smooth outside walls are easy-to-clean.



All operating and control functions are clearly and practically integrated into the ergonomically designed chest freezer handle. The temperature can be set by using the easy-to-operate control knob. The automated SuperFrost system freezes food quickly to optimally preserve vitamins. As soon as the food is completely frozen, the automated SuperFrost function switches back to normal mode.



The bright **interior light** allows a clear view of all your stored products even in low ambient lighting conditions.



Chest freezers in the premium range benefit from the **SoftSystem closing mechanism**, a convenient and highly desirable feature for everyday use. Integrated into the hinge on the freezer lid, SoftSystem gently and reliably cushions movement when the appliance is closed – even if done so forcibly or abruptly.

















Т	ype/model numbers
Λ	Model classification ¹
	nergy efficiency class
	nergy consum. in 365 days/24 h
	otal net capacity
	tar coding ³
	torage time during malfunctions
	reezing capacity in 24 hours
	limate rating ⁴
	loise level
	oltage
	onage Connection rating
C	onnection rating
F	reezer compartment
S	topFrost function
D	efrosting
S	uperFrost
lr	nterior light
Ν	lumber of baskets
	more available for subsequent fitting
	Maximum number of baskets
D	efrost water drain
Ν	lumber of Freezer-Trays
D	Dimensions
	leight/Width/Depth in cm
	g
	eatures
S	oftSystem
Е	lectronic control
L	ock
Е	rgonomic chest handle
D	esign

GTP 3156 Premium	GTP 2756 Premium	GTP 2356 Premium	GT 6122 Comfort	GT 3632 Comfort	GT 2632 Comfort	GT 2132 Comfort
Troman	Tronnam	Tromain	Somore	Commont	Connect	Connect
09	09	09	09	09	09	09
(A***)	△A ***¹	(A***)	< Æ	(A **)	△A **	(A**)
137/0.373 kWh	127/0.347 kWh	117/0.318 kWh	412/1.128 kWh	225/0.614 kWh	190/0.518 kWh	172/0.470 kWh
276 litre	240 litre	200 litre	572 litre	324 litre	237 litre	193 litre
****	** **	X * * *	****	****	X * * *	****
70 h	124 h	110 h	76 h	70 h	60 h	51 h
31 kg	25 kg	23 kg	33 kg	28 kg	24 kg	20 kg
SN-T	SN-T	SN-T	SN-T	SN-T	SN-T	SN-T
38 dB(A)	38 dB(A)	38 dB(A)	40 dB(A)	40 dB(A)	38 dB(A)	38 dB(A)
220-240V~	220-240V~	220-240V~	220-240V~	220-240V~	220-240V~	220-240V~
0.5 A	0.5 A	0.5 A	1.5 A	1.2 A	0.5 A	0.5 A
0.071	0.071	0.071		1.27	0.071	0.071
•	•	•	•	•	•	•
Manual	Manual	Manual	Manual	Manual	Manual	Manual
quantity-controlled	quantity-controlled	quantity-controlled	time-controlled	time-controlled	time-controlled	time-controlled
light bulb	light bulb	light bulb	light bulb	light bulb	light bulb	and donabled
3	3	3	3	2	2	1
7	7	7	13	8	5	3
10	10	10	16	10	7	4
•	•	•	•	•	•	•
1	1	1	1	1	1	1
	·	·	·	·	·	
91.7/128.5/75.8	91.7/128.5/75.8	91.7/112.9/75.8	91.7/164.4/80.7	91.7/112.9/75.8	91.7/86.9/75.8	91.7/75/75.8
0.117.125167.1616	0.11.7 120.07 7 0.10	0.117.112.107.7.010	0.11.7.10.11.7.00.11	0.11.7.1.2.107.1.0.10	0 , 00.0, 10.0	0710,7000
•	•	•				
•	•	•	•	•	•	•
•	•	•				
•	•	•	•	•	•	•
SwingDesign	SwingDesign	SwingDesign	SwingDesign	SwingDesign	SwingDesign	SwingDesign
- Crimige cong.	Civilige Colgi.	- Change soign	ege.co.g			o mig z ooigi.
05, 06, 07	06. 07	06. 07	05, 06, 07, 08	05, 06, 07, 08	05, 06, 07, 08	05, 06, 07, 08
05, 06, 07	06, 07	06, 07	05, 06, 07, 08	05, 06, 07, 08	05, 06, 07, 08	05, 06, 07, 08

1 Model classification 09: Chest freezers

Accessories (see page 96-99)

2 Commission Delegated Regulation (EU) No 1060/2010 3 **** freezer compartment with -18 °C or colder

4 Climate Ratings: SN +10 °C to +32 °C ST +16 °C to +38 °C N +16 °C to +32 °C T +16 °C to +43 °C



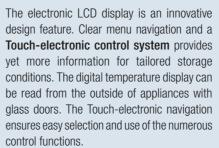


Vinidor range

The Vinidor range offers ultimate flexibility and combines the advantages of both wine storage cabinets and multi-temperature wine cabinets in a single appliance. Appliances in the range come with either two or three temperature zones, which can be set independently to the required temperature between +5°C and +20°C. Accordingly, an appliance with three temperature zones can simultaneously store red wine, white wine, and champagne all at their optimum serving temperature. Vinidor appliances also offer the perfect climate for long-term wine storage. The varying sizes of the temperature zones, together with the fully adjustable temperature controls, make these appliances suitable for just about any collection of wines.









The LED lighting in the wine cooling compartments can be dimmed to give a pleasing ambient light inside the appliance. All Vinidor appliances are equipped with this innovative, no-heat LED lighting concept.



The **tinted safety glass** in the Liebherr wine cabinets guarantees the essential UV protection for your fine wines. The practical aluminium door handle, with integrated opening mechanism, allows the door of the appliance to be opened conveniently with a minimum of effort.



The Vinidor appliances are equipped with solid wooden shelves mounted on telescopic rails. The handcrafted shelves made from untreated wood are ideal for storing Bordeaux bottles safely, providing a clear view and easy access. Storing the bottles in opposite directions permits full use of the capacity. The clip-on labelling system provides a quick and clear overview of your wine store.



The practical **presentation shelf** of the Vinidor models fulfills both bottle storage and bottle presentation functions. The bottles can be stored horizontally at the rear.



The **SoftSystem** feature provides added safety and convenience. Integrated on the door, the SoftSystem cushions movement when the door is closed. This SoftSystem ensures that the door closes gently even when fully loaded inside. The door automatically closes from an angle of approximately 45°.





Winner



Wine storage cabinets GrandCru and Vinothek

Wine storage cabinets can be set to the exact temperature required within the range of +5 °C to +20 °C. This ensures that the selected temperature is maintained constantly and uniformly throughout the interior. Our wine storage cabinets are ideal for storing wines for long periods of time to allow them to mature to perfection. Depending on what temperature the appliances are set to, they can also be used for keeping white wine or red wine at exactly the right temperature for serving.







The precision **electronic control system** is clearly arranged in the insulation plate. The digital temperature display can be read from the outside of appliances with glass doors. The door and temperature alarm alerts the user to any irregularities, e.g. a door that has been left open. The child lock prevents any inadvertent changes to the control system.

about Wine.

wine.liebherr.com



The bottle shelves, made of untreated wood are variably height-adjustable to provide an optimum overview and a clear storage layout. The bottles can be stored in opposite directions to make full use of the capacity. The wooden shelves are designed to safely hold Bordeaux bottles.



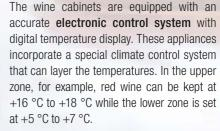
Multi-temperature wine cabinets Vinothek

These appliances incorporate a climate control system which graduates the temperature. In the upper zone, for example, red wine can be kept at +18 °C while the lower zone, set at +5 °C, will be particularly suitable for sparkling wine or champagne.











Ideal humidity via Lava stone. The humidity in the Vinothek models can be increased by using Lava stone.







The humidor can also be wall-mounted as an attractive eye-catcher and for convenient access.



The precision **electronic control system** allows the temperature to be set within a range of +16°C to +20°C.The humidity can also be set between 68% and 75%. The temperature alarm alerts the user to any irregularities within the interior.



The **presentation boxes** are ideal for storing loose cigars and can easily be removed for presentation purposes.



High Quality

Ease of Use

ZKes 453

Liebherr's humidor has LED lighting, with dimmer function, incorporated in the glass door. As the LEDs emit virtually no heat, the cigars can be showcased bathed in light for lengthy periods, without compromising their quality.

Type/model numbers

Total gross/net capacity Energy consum. in 365 days/24 h ¹ Noise level Climate rating ² Voltage/Connection rating

Features Temperature zones Temperature range Air humidity Adjustable cooling circuits Type of control Temperature display Interior light permanently customizable / dimmable Child lock function Fault: warning signal Door open: warning signal Shelf material Storage shelves SmartSteel Design Door Frame Side walls Door hinges

Dimensions

Presentation boxes Wall mounting

Lock

Height/Width/Depth in cm 3

Activated FreshAir charcoal filter

Accessories (see page 96-99)



ZKes 453 Humidor

43/39 litre 185/0.506 kWh 40 dB(A) 220-240V~/0.5 A

+16°C to +20°C 68% to 75%

LCD display internal digital LED

• / •

visual and audible audible Spanish cedar wood

HardLine Tinted glazed door stainless steel, SmartSteel stainless steel, SmartSteel right fixed

possible

61.2/42.5/47.8

09, 15

2 Climate Ratings: SN +10 °C to +32 °C ST +16 °C to +38 °C

N +16 °C to +32 °C T +16 °C to +43 °C

3 incl. distance from wall

¹ With +25°C ambient temperature, switched-off interior light and +12°C interior temperature Commission Delegated Regulation (EU) No 1060/2010



























Type/model numbers	WTes 5872 Vinidor	WTes 5972 Vinidor	WTpes 5972 Vinidor	WTes 1672 Vinidor	WKt 6451 GrandCru	WK+ 5552 GrandCru	WKt 5551 GrandCru	WKes 4552 GrandCru	WK+ 4552 GrandCru	WKt 4551 GrandCru	WKes 653 GrandCru	WKb 4212 Vinothek	WKr 3211 Vinothek	WKb 1812 Vinothek	WTb 4212 Vinothek
Also with full door, bordeaux red												WKr 4211 (A)			WTr 4211
Model classification ¹	02	02	02	02	02	02	02	02	02	02	02	02	02	02	02
Max. No. of Bordeaux bottles 0.75 Ltr ²	178	211	155	34	312	253	253	201	201	201	12	200	164	66	200
Total gross/net capacity	578/496 litre	593/516 litre	593/528 litre	123/95 litre	666/625 litre	573/525 litre	547/499 litre	478/435 litre	478/435 litre	456/413 litre	56/38 litre	427/395 litre	322/295 litre	151 / 134 litre	427/395 litre
Energy efficiency class	B	B	B	(A)	(<u>A</u> **)	(A)	(<u>A</u> **)	(A)	(A)	(<u>A</u> **)	<u>A</u>	(A)	(A [*])	(A)	(A)
Energy consum. in 365 days/24 h ³	245/0.670 kWh	248/0.679 kWh	248/0.679 kWh	137/0.375 kWh	118/0.323 kWh	179/0.490 kWh	111/0.302 kWh	171/0.468 kWh	171/0.468 kWh	106/0.288 kWh	103/0.280 kWh	168/0.458 kWh	126/0.343 kWh	146/0.400 kWh	168/0.460 kWh
Noise level	38 dB(A)	38 dB(A)	38 dB(A)	38 dB(A)	41 dB(A)	41 dB(A)	41 dB(A)	41 dB(A)	41 dB(A)	40 dB(A)	40 dB(A)	41 dB(A)	40 dB(A)	38 dB(A)	40 dB(A)
Climate rating ⁴	SN-ST	SN-ST	SN-ST	SN-ST	SN-T	SN-ST	SN-T	SN-ST	SN-ST	SN-T	SN	SN-ST	SN-T	SN-ST	SN-ST
Voltage/Connection rating	220-240V~/1.0 A	220-240V~/1.0 A	220-240V~/1.0 A	220-240V~/0.8 A	220-240V~/1.0 A	220-240V~/1.0 A	220-240V~/1.0 A	220-240V~/1.0 A	220-240V~/1.0 A	220-240V~/1.0 A	220-240V~/0.5 A	220-240V~/1.0 A	220-240V~/0.8 A	220-240V~/0.5 A	220-240V~/1.0 A
Wine storage compartment															
Temperature zones/-range		2/+5°C to +20°C			1/+5°C to +20°C	1/+5°C to +20°C	1/+5°C to +20°C	1/+5°C to +20°C	1/+5°C to +20°C	1/+5°C to +20°C	1/+5°C to +20°C	1/+5°C to +20°C	1/+5°C to +20°C	1/+5°C to +20°C	6/+5°C to +18°C
Adjustable cooling circuits	3	2	2	2	1	1	1	1	1	1	1	1	1	1	1
Type of control	LCD display	LCD display	LCD display	LCD display	MagicEye	MagicEye	MagicEye	MagicEye	MagicEye	MagicEye	LCD display	MagicEye	MagicEye	MagicEye	MagicEye
Temperature display	internal digital	internal digital	internal digital	internal digital	external digital	internal digital	internal digital	internal digital	internal digital	internal digital	internal digital	external digital	external digital	external digital	external digital
Humidity control via	switchable ventilat.	switchable ventilation	switchable ventilation	switchable ventilation	switchable ventilation	switchable ventilation	switchable ventilation	switchable ventilation	Lava stone						
Forced air system/Defrosting	/ Automatic	 / Automatic 	 / Automatic 	 / Automatic 	/ Automatic	– / Automatic									
Interior light	LED	LED	LED	LED	LED	• (except WKr 4211)		•	• (except WTr 4211)						
permanently customizable/dimmable	• / •	• / •	• / •	• / •	-/-	• / —	-/-	• / —	• / —	-/-	• / •	• / —	-/-	• / —	• / —
Shelf material	wooden shelf	wooden shelf	wooden shelf	wooden shelf	wooden shelf	wooden shelf	wooden shelf	zinced rails	wooden shelf						
Storage shelves	13	10	6	5	7	7	7	6	6	6	3	6	4	3	6
therof running on telescopic rails	10	8	5	3											
therof presentation shelf	1	1													
therof pull-out shelf for upright bottles			2												
Height-adjustable shelves					•	•	•	•	•	•		•	•	•	•
Dimensions															
Height/Width/Depth in cm 5	192/70/74.2	192/70/74.2	192/70/74.2	82.2/60/57.5	193/74.7/75.9	192/70/74.2	192/70/74.2	165/70/74.2	165/70/74.2	165/70/74.2	61.2/42.5/47.8	165/60/73.9	135/60/73.9	89/60/61.3	165/60/73.9
Features															
Interface	HomeDialog	HomeDialog	HomeDialog		HomeDialog-ready	HomeDialog-ready	HomeDialog-ready	HomeDialog-ready	HomeDialog-ready	HomeDialog-ready		HomeDialog-ready	HomeDialog-ready		HomeDialog-ready
SmartSteel							,,	.,	.,	.,	•	.,	3		3
Design	HardLine	HardLine	HardLine	HardLine	SwingLine	HardLine	HardLine	HardLine	HardLine	HardLine	HardLine	HardLine	HardLine	HardLine	HardLine
SoftSystem	•				J										
Slimline door handle	aluminium massif	aluminium massif	stainless steel	stainless steel	aluminium massif	aluminium massif	aluminium massif	aluminium massif	aluminium massif	aluminium massif		black	black	black	black
with integr. opening mechanism	•	•			•	•	•	•	•	•					
Door	Tinted glazed door	Tinted glazed door	Tinted glazed door	Tinted glazed door		Tinted glazed door	Full door terra	Tinted glazed door	Tinted glazed door	Full door, terra	Tinted glazed door	Tinted glazed door	Full door, bordeaux red	Tinted glazed door	Tinted glazed door
Frame	stainless steel	stainless steel	stainless steel	stainless steel	. all door, torru	terra	. an door, torru	stainless steel	terra	. all door, torru	stainless steel, SmartSteel		. an door, bordoddx rod	black	black
Side walls	stainless steel	stainless steel	stainless steel	stainless steel	terra	terra	terra	stainless steel	terra	terra	stainless steel, SmartSteel		black	black	black
Door hinges	right, reversible	right, reversible	right, reversible	right, reversible	right fixed	right, reversible	right, reversible	right, reversible	right, reversible						
Lock		•	•	•	•										
Activated FreshAir charcoal filter	•	•	•	•	•	•	•	•	•	•	•	•	•	•	•
Drawers for accessories											1				
Acceptation (see page 06, 00)	00 11 12 16 17 10	00 11 12 16 17 10	00 12 16 17 10	09, 13, 16, 17	00 11 10 10 10	00 11 10 10 10	00 11 10 10 10	09, 11, 12, 13, 16, 17, 19	00 11 12 12 10	00 11 10 10 10	09, 13, 15	00 00 10 10 10	08, 09, 12, 13, 19	00 00 10 14	00 00 10 10 10 10
Accessories (see page 96–99)	09, 11, 13, 10, 17, 19	09, 11, 13, 16, 17, 19	09, 13, 10, 17, 19	09, 13, 10, 17	09, 11, 12, 13, 19	09, 11, 12, 13, 19	ua, 11, 12, 13, 19	09, 11, 12, 13, 10, 17, 19	09, 11, 12, 13, 19	09, 11, 12, 13, 19	U9, I3, I3	00, 09, 12, 13, 19	00, 09, 12, 13, 19	00, 09, 13, 14	08, 09, 10, 12, 13, 19

¹ Model classification 02: Wine cabinets

4 Climate Ratings: **SN** +10 °C to +32 °C **ST** +16 °C to +38 °C N +16 °C to +32 °C T +16 °C to +43 °C

5 incl. distance from wall

² These models are only bound for storing wine Maximum DIN norm bordeaux bottles capacity (0.75 I) as per norm NF H 35-124 (H: 300.5 mm, Ø 76.1 mm)

³ With +25°C ambient temperature, switched-off interior light and +12°C interior temperature Commission Delegated Regulation (EU) No 1060/2010

01 **Bottle shelf**

The bottle shelf provides elegant and practical storage for drinks

60 cm wide: CP 40; CUN; CNP	7112 446
$55\mathrm{cm}\mathrm{wide}; \mathrm{K}2330,\mathrm{K(sl)}2814;\mathrm{CTP(sl)}2121,2521,$	
2921; CUN 30; CN 30; CU 23, CU 28, CU 33	7112 822
60 cm wide: CUP(sI) 3221	7112 822
60 cm wide: KP 2620; KP 3120	7112 826
60 cm wide: KB(bs/es) 42; KP(esf) 36, 42	7112 448

i uilliks.	
60 cm wide: CBNP 39 (except CBNPes 3967)	
SBS	7112 448
60 cm wide: CBP(esf); CBNP(bs/es) 37	7112 444
60 cm wide: CP(bs) 34, CP 38; CNP(esf) 40	7112 442
75 cm wide: CBNesf 5133	7112 325
75 cm wide: CN; CTNes	7112 341



02 **Water filter**

Replacement for the integrated water filter. Provides perfect water quality every time in appliances with an IceMaker. The electronic control unit indicates when the water filter needs to be replaced.



CBNes 6256 7440 002

03 Three-metre hose for IceMaker

Reinforced flexible hose (1m long) for appliances with a ¾" plumbed-in connection.



Plumbed-in appliances 6030 785

04 Vario energy-saving panel

The Vario energy saving plate can shut off unused drawers in NoFrost upright freezers and the full space BioFresh refrigerator. Energy consumption can be reduced by up 50%.

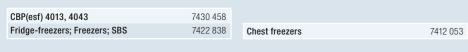


60 cm wide: GNP: GN: SBS 9363 210 70 cm wide: **GNP: GN**



05 **Cold storage accumulator**

Freezers, and the freezer compartments of fridge-freezers are protected in the event of a power failure by the cold storage accumulator. This acts as an additional 'cold reserve' to prevent the temperature from rising in such circumstances, and thereby protects the frozen produce.





06 **Freezer tray**

The innovative freezer tray is perfect for freezing fruits, berries and herbs individually. Not only does this prevent them from sticking together, but it also ensures they retain their shape, and makes them easier to vacuum pack, and to divide into portions later on. When defrosting chest freezers, the freezer tray can be used to collect water. When not being otherwise used, it can be used as a space-saving partition wall.

60 cm wide: GNP; CN; CNP; CBNP; CUN; SBS	7426 080
60 cm wide: CP(bs) 34, CP 38, CP(esf) 40;	
GP 20, 24, 27	7426 356
GTP 2356, 2756	7431 419

GTP 3156	7431 393
GT 2132, GT 2632, GT 3632	7431 389
GT 6122	7431 387



07 **Additional baskets for chest freezers**

Versatility is increased by the use of additional baskets. These make it easier to sort small frozen food items, and facilitate easier access to stored produce.



GT 2132, GT 2632	7112 725	GTP 2356	7112 317
GT 3632	7113 557	GTP 2756	7112 251
GT 6122	7112 727	GTP 3156	7113 555

08 Lock


The lock prevents unwanted access. Simply assemble on the housing with chest freezers and Vinothek wine cabinets. If two wine cabinets are set up Side-by-Side, the operation of the sideways lock is limited. In this case an additional lock can be fitted below.



	Chest freezers	9590 835	Vinothek	9086 415	
--	----------------	----------	----------	----------	--

09 FreshAir active carbon filter

During prolonged storage, wines and cigars are sensitive to any odours that contaminate the storage environment. Liebherr appliances benefit from optimum air quality and freshness thanks to the easy-to-replace FreshAir active carbon filter which is integrated into the wine compartment of the SBSes 7165 Side-by-Side fridge-freezer, into all wine cabinets, and into the humidor. Annual replacement is recommended.





7433 243



97

10 Lava stone

The humidity in the Vinothek multi-temperature wine cabinets can be increased as required using lava stones.



WTb 4212; WTr 4211 9590 785



11 **Presentation shelf**

The shelf can be used to present exquisite wines, or to safely store already-opened bottles.



7113 619 Vinidor 7112 043 **GrandCru**



12 **Wooden shelf**

The handcrafted shelf, made from natural wood, is the perfect accessory for safely storing Bordeaux bottles. Positioning the bottles in opposite directions enables full use of the shelf's capacity.



GrandCru 7112 159

13 **Clip-on labelling system**

The clip-on labelling system provides a quick and clear overview of your wine store. The labelled cards can be easily inserted into the clips which can be attached as required.



Clip-on labelling for wooden shelves (5 pieces) 9086 709 Clip-on labelling for grill shelfs WKb/r 18 (2 pieces) 9086 723



Galvanised grill shelf

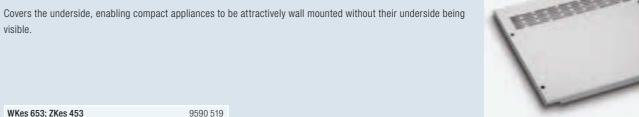
Grill shelf for additional requirements.

14



15

Underside cover for wall mounting



WKes 653; ZKes 453

16

Stainless steel cleaner

The stainless steel cleaner reliably and gently removes fingerprints, streaks, and stains from stainless steel surfaces. It cleans quickly, without streaking, and also prevents the subsequent accumulation of stubborn dirt. (Not suitable for use on SmartSteel fronts.)



250 ml es/esf-models (stainless steel without SmartSteel) 8409 022

17

Stainless steel polish

For polishing stainless steel surfaces after they have been cleaned (do not use on SmartSteel).



50 ml es/esf-models (stainless steel without SmartSteel) 8409 028 250 ml es/esf-models (stainless steel without SmartSteel) 8409 030



18

19

HomeDialog master module

HomeDialog can be used to display, manage and control up to six appliances via the display screen on the PremiumPlus combination fridge-freezers. The master appliance requires a HomeDialog master module to communicate with other networked appliances.



CBNPes 3967

HomeDialog slave module

HomeDialog can be used to display, manage and control up to six appliances via the display screen on the PremiumPlus combination fridge-freezers. The appliance to be networked requires a HomeDialog slave module to communicate with the master appliance.

GNP 3666-4166; KB; CBNP; SBS; WTes 5872, WTes 5972; WTpes 5972

9988 178

9988 176 Retrofit kit additionally required

9590 585

WKb 1812 7112 035

Subject to modification. Printed in Germany by Druckhaus Kaufmann. 7943 166-12/05.2015

For the best selection of refrigeration products visit your local Liebherr authorised dealer.

Our catalogues

Find out everything you need to know about Liebherr built-in appliances in the latest catalogue.

In addition our special brochures contain comprehensive information about our BioFresh, FoodCentres and wine cabinet ranges. Available in printed format from retailers or as a PDF download from www.liebherr.co.uk.









View topic specific websites with in-depth information about BioFresh/NoFrost and wine cabinets via the QR code.







Smart communication on all fronts



Media app Download all catalogues and videos to your tablet quickly and easily for

instant offline access.



BioFresh app Useful information about perfect food storage, as well as vitamin and mineral content.



WineGuide app A brief overview of Bordeaux wines and their producers, plus storage information.



Kitchen PhotoDesigner App Be your own interior designer: take a photo of your kitchen, select the Liebherr model of your choice and position it into

your photo by swiping the



IceCrusher App

Playful fun; With just a tap, ice-cubes tumble down your screen and can be moved and crushed



operating system (Apple, Android etc.), and which device type.

Find out which app is available for which



The Liebherr-Hausgeräte YouTube channel provides interesting and helpful films showing you the functions of Liebherr refrigerators and freezers.







News, product launches and special promotions can be found on our Facebook page, the Liebherr blog and Twitter



Learn all about our current social media channels

Your local Liebherr authorised dealer will help you make the right choice of refrigeration for your lifestyle.

